Richmond

# ANCHOR RICHMOND

COMMUNITY OPPORTUNITY & ANCHOR STRATEGIES
FOR THE BERKELEY GLOBAL CAMPUS AT RICHMOND BAY

Berkeley

Emeryville





#### THIS REPORT IS PUBLISHED BY:

Haas Institute for a Fair and Inclusive Society at UC Berkeley: A research institute bringing together scholars, community stakeholders, policymakers, and communicators to identify

and challenge the barriers to an inclusive, just, and sustainable society in order to create transformative change.



#### WITH THE FOLLOWING RICHMOND PARTNERS:

**Alliance of Californians for Community** Empowerment (ACCE): A multi-racial, democratic, non-profit community organization building power in low to moderate income neighborhoods to stand and fight for social, economic, and racial justice. ACCE has chapters



#### **Contra Costa Interfaith Supporting Community** Organization (CCISCO): A multi-ethnic,

in eleven counties across the State of California.

multi-generational, interfaith federation of 25 congregations and youth institutions representing over 35,000 families. Since 1996, CCISCO has been organizing a voice for justice and equity in Contra Costa County. CCISCO is a member of the PICO National Network and PICO California.



Safe Return Project: A group of formerly incarcerated Richmond residents working to strengthen the relationship of people coming home from incarceration with the broader community. Breaking the cycle of incarceration and crime will take positive leadership by formerly incarcerated residents contributing to the greater community. Safe Return carries out research, community organizing, and policy advocacy to build community power.

#### **ABOUT THE AUTHORS**

Eli Moore is Program Manager for the Haas Institute's strategic partnerships with grassroots community-based organizations. Eli has more than 10 years experience working with organizers to develop research and strategic capacity and has written a number of reports on environmental justice, mass incarceration, community economic development, and community health issues.

Nadia Barhoum is a Research Associate with the Haas Institute where she focuses on visualizing data, the political economy of the global food system, and the socio-economic impact of anchor institutions on marginalized communities.

Alexis Alvarez Franco is currently a senior at UC Berkeley majoring in Political Economy and minoring in Environmental Design and Urbanism. Alexis specializes in development and hopes to apply his work on economic development to cities in the Global South.

#### **ACKNOWLEDGMENTS**

This project is supported by the California Endowment through its Building Healthy Communities Initiative.

Photos by Rasheed Shabazz and Eli Moore

Charts and maps by Samir Gambhir, Eli Moore, and Nadia Barhoum

Editing by Chloe Tarrasch and Natalia Reyes

Pictured on Cover: Richmond residents Sidia and Daniela Rivas, photo by Rasheed Shabazz

#### **MEDIA & CONTACT**

460 Stephens Hall Berkeley, CA 94720-2330 haasinstitute.berkeley.edu 510-642-3325 haasinstitute@gmail.com









## CONTENTS

About the Report	4
Preface	6
Introduction	8
Richmond and the Region Today	10
CASE STUDY: University of Pennsylvania	16
Anchors and Community Opportunity  CASE STUDY: University Hospitals and Evergreen Cooperatives	
Potential Impacts and Opportunities	24
Community Workforce and Employment Opportunities	24
CASE STUDY: UCSF Mission Bay Local Hiring	28
Business and Community Wealth	29
Housing	31
Youth and Education	35
Environmental Health, Community Investment & Other Benefits	36
Community Engagement and Planning	40
Measuring Impact	43
Recommendations	44

## **ABOUT THE REPORT**

This report was produced by the **Haas Institute for a Fair and Inclusive Society** at the University of California, Berkeley. The Haas Institute brings together researchers, organizers, stakeholders, communicators, and policymakers to identify and eliminate the barriers to an inclusive, just, and sustainable society and to create transformative change toward a more equitable nation.

The Haas Institute is working with community and university partners to develop anchor institution strategies that transform the structural processes of marginalization that have shaped disparities in community opportunity in Richmond and the San Francisco Bay Area. Haas Institute staff and faculty provide technical analysis, research, and training to community-based organizations and residents in marginalized communities. The Institute applies frameworks such as targeted universalism for developing policy and practice that focus on achieving a universal goal across society through targeted strategies that address the specific situations and barriers faced by groups within society. Applied to anchor institutions, the framework helps highlight practices that advance community economic development without perpetuating existing inequalities and exclusion.

The following organizations are currently working on advancing strategies explored in this report: AFSCME 3299, Alliance of Californians for Community Empowerment (ACCE), Asian Pacific Environmental Network, Building Blocks for Kids, City of Richmond, Contra Costa Building Trades Council, Contra Costa Interfaith Supporting Community Organization (CCISCO), Contra Costa Labor Council, Richmond Progressive Alliance, Richmond Food Policy Council, Safe Return Project, and Urban Tilth.


#### **SPECIAL THANKS**

The research and strategies explored in this report are informed by and in conversation with numerous residents, organizers, policymakers, and stakeholders involved in working toward greater community opportunity and equity in Richmond and the region. These include: Alejandra Alzate, Lorenzo Avila, Maynor Barrera, Jovanka Beckles, Dr. Alvin C. Bernstine, Richard Boyd, Sam Chapman, Shasa Curl, Amanda Elliot, Melissa Filbin, Alan Fong, Dulce Galicia, Rev. Mark Gandy, Roxanne Garza, Yuritzy Gomez Elizabeth Gore, June Greenwood, Patricia Guerrero, Cristina Hernandez, Aram Hodess, Vivian Huang, Malo Hutson, Jose Izari, Hector Jauregui, Claudia Jimenez, Donnell Jones, Rayscoan M. Jones, Yolanda Jones, Tia Josie, Michael Katz, Adam Kruggel, Marilyn Langlois, Lee Lawrence, Bill Lindsay, Ruben Lizardo, Jen Loy, Jennifer Lyle, Nile Malloy, Maria Isabel Martinez, Ina Masai, Silvester McBride, Gayle McLaughlin, Adriana Medina, Cristian Mejia, Bishop Vincent Merryweather, Rev. Dana Mitchell, Jael Myrick, Terezia Nemeth, Marta Nieto, Mike Parker, Edith Pastrano, Jonny Perez, Mike Peritz, Jeff Ritterman, Glenda Roberts, Doria Robinson, Jeff Romm, Sandy Saeturn, Craig Scott, David Sharples, Julie Sinai, Nita Sisamouth, Brandon Sturdivant, John Thomas, Lusi Timoteo, Helen Toy, Johnny Valdepeña, Yaqueline Valencia, Cheryl Vaughn, LaVern Vaughn, Armando Viramontes, Tamisha Walker, Marvin Webb, Barbara Weisman, Gil Weisman, Melvin Willis, Rev. Billy Wydermyer, and Juan Zaragoza.



The Haas Institute pursues a vision of a fair and inclusive society through four primary goals:

- Advancing multidisciplinary research and policy analysis
- Building relationships among researchers, organized stakeholders, and policymakers to effect change
- Employing strategic communications to illuminate research and impact policy
- Transformative impact devoted to a few game changers— issues that if won or lost will have a profound impact on society





## **PREFACE**

by john a. powell Director of the Haas Institute for a Fair and Inclusive Society Professor of Law, African American, and Ethnic Studies University of California, Berkeley

**THE COLLABORATIVE EFFORT TO PROMOTE AND EXPAND OPPORTUNITY** for all in Richmond, California exemplifies the model of engaged research, community leadership and collective advocacy that can produce transformative change. Due to the imminent development by UC Berkeley and Lawrence Berkeley National Labs of an extensive new campus in Richmond, California, a unique opportunity exists to build a new model of partnership based on values of inclusion and equity.

The Berkeley Global Campus at Richmond Bay represents more than a development project – it is an opportunity to leverage the largest public investment in the Richmond community since World War II to serve the broader community goals. Building the power and capacity of marginalized communities to engage in transforming these structures is the most sustainable and effective way to create inclusive opportunity and equitable community health and expand opportunity for all.

The importance of addressing persistently deep inequality and exclusion along the axis of race and ethnicity has inspired a rethinking of conventional planning processes, especially related to the role of anchor institutions. Universities, hospitals, and other "anchors" are embedded within the community and uniquely positioned to have far-reaching impact on the local and regional economy. Their promise can be realized by connecting the core mission of the institution to the aspirations of the community.

Historically, opportunities created by major development projects have often passed over disadvantaged local communities. Without strategic and intentional planning, an anchor institution mission is not necessarily inclusive of community goals. Anchors typically pursue a self-interested path and traditionally have not been attuned to community needs. Recognizing that, the Haas Institute has been collaborating with community partners to develop an anchor mission that forges strategies that allow for the new campus to have a broad and inclusive impact.

As the Director of the Haas Institute for a Fair and Inclusive Society, I view our Richmond work as a model for strategies led by marginalized communities to develop anchor institution policies and practices that deliver a substantial and lasting local impact increasing economic inclusion and community health. We seek more than engagement with the community—we seek to facilitate and create a new platform for sustainable and deep collaboration that serves the needs and aspirations of the community. We seek to build community capacity in a way that is rarely accomplished, let alone attempted.

Our goal is to support and build community capacity and power and to have an impact on the narrative and policies shaping opportunities for marginalized communities. We support this goal with research, technical assistance, and a process of collaborative planning characterized by shared ownership, transparency and accountability, and awareness of differences in power, capacity, and resources.

In this report we offer a set of strategies that can leverage the anchor on behalf of the community. It is essential that opportunities for employment, job training, and community benefits are realized and that the harmful displacement and marginalization perpetuated by developments or expansions are avoided. It is equally important that the community have a real say and capacity to effectively participate in the process.



"We seek more than engagement with the community—we seek to facilitate and create a new platform for deep and sustainable collaboration that serves the needs and aspirations of the community. We seek to build community capacity in a way that is rarely accomplished."- john a. powell

# INTRODUCTION

s planning moves forward for a major new campus that will be Richmond's largest publicly funded development project in a generation, community leaders are exploring what this and other projects like it will mean for their communities. What opportunities and challenges will the development create and for whom? The planned Berkeley Global Campus at Richmond Bay will be developed over the next 40 years by UC Berkeley and Lawrence Berkeley National Lab (LBNL). It will likely become the largest employer in Richmond within a decade. The development is a rare opportunity to begin at the ground floor of planning a new "anchor institution" to incorporate practices and policies that advance inclusive community economic development.

The last publicly funded project of this magnitude in Richmond, the shipyards of WWII, was an engine of opportunity that redefined the city and a generation of its residents. The Berkeley Global Campus will be one of the key anchor institutions in Richmond and the East Bay, even within the first five years of its development. The campus plans to have 1,300

people working and studying on the site after the first phase of construction, which would place it among the top ten employers in the city.¹ At full capacity by the year 2040, the campus plans to have a daily average of 10,000 workers, faculty, students, and guests. Many hope that the Berkeley Global Campus at Richmond Bay will build on Richmond's strengths and expand opportunities in the city and the region, so that it can live up to a community vision for a twenty-first century economy that is equitable, sustainable, and inclusive.

The Long Range Development Plan—UC Berkeley and LBNL's guiding document for developing the campus—states that one of the four primary goals of the campus is to "catalyze new discoveries, economic revitalization, and community vibrancy by facilitating inspiration along the full spectrum of the research and development enterprise and fostering connectivity with the surrounding community."<sup>2</sup>

The Berkeley Global Campus may lead the region with a new model for inclusive development that has broad and equitable community impacts. Impacts anticipated include local living wage jobs, high-quality educational and youth programs, funding for community-based programs, expanded opportunities for local businesses and residents, and other significant benefits. However, leaders have also asked whether the campus development could result in an island of opportunity that is cut off from Richmond and perpetuates the inequality and lack of opportunity that many residents face.

A number of universities and other anchors have moved beyond traditional models of development after being challenged to contribute to local community development. Recognizing the pivotal role anchors can play, these institutions have dedicated resources to an 'anchor mission,' an initiative to "consciously and strategically apply the institution's long-term, place-based economic power, in combination with its human and intellectual resources, to better the welfare of the community in which it resides."

This report analyzes key issues in Richmond and the potential for the Berkeley Global Campus to create broad and lasting opportunities across education, employment, wealth, and other spheres critical to greater inclusion of marginalized communities and the well-being of the region.



8 ANCHOR RICHMOND

[II.]

# RICHMOND AND THE REGION TODAY

he Bay Area has the largest concentration of national laboratories, corporate and independent research laboratories, and leading research universities, and has the most patents per capita of any region in the United States, according to the Bay Area Council Economic Institute. This concentrated research and innovation capacity both shapes the regional economy by providing new technologies, skills, and knowledge, and directly employs a broad base of workers.

Despite this, the Bay Area has developed some of the most extreme inequality in the nation. In San

Francisco, the income of the wealthiest five percent is more than 16 times greater than the income of the poorest 20 percent. This challenge of innovation and economic growth that fails to lessen the gap between rich and poor has become a stumbling block to realizing the region's broadly held values of diversity and inclusion. Income inequality is now understood by market economists to be a problem for economic growth. Economists at the International Monetary Fund recently concluded a study stating, "It would

still be a mistake to focus on growth and let inequality take care of itself, not only because inequality may be ethically undesirable but also because the resulting growth may be low and unsustainable."5

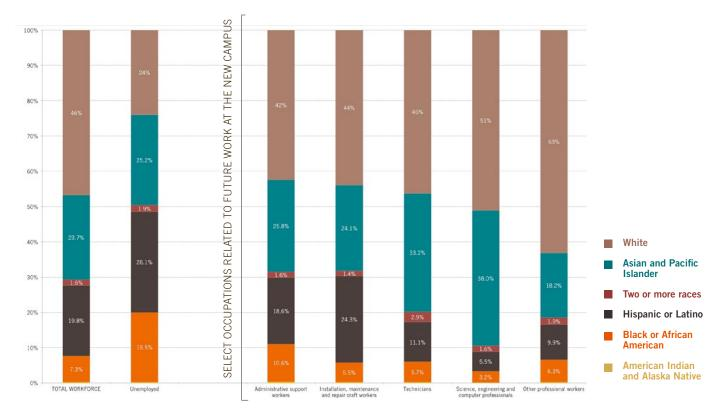
At the regional level, the Bay Area boasts some of the greatest racial and ethnic diversity in the country, and this is commonly cited as an important benefit of living here. Yet at the neighborhood level in many areas there is profound and persistent racial separation and inequality. The Kirwan Institute for Race and Ethnicity analyzed neighborhood opportunity in the region, compiling data across 18 measures of neighborhood conditions spanning education, employment, stable neighborhoods, and a safe environment. They found that "Latinos are three times more likely to live in low opportunity neighborhoods than they are to live in high opportunity neighborhoods, and African Americans are four times as likely to live in low opportunity neighborhoods than they are to live in high opportunity ones."6 The report also found a trend of African American and Latino families decreasing in numbers in high and very high opportunity ar-





FIGURE 1

## Unemployed workers in the Bay Area are disproportionately Latino and African American, while technical and scientific workers are disproportionately white and Asian



Source: American Community Survey (2006-2010) EEO Occupational Groups by Sex and Race/Ethnicity for Residence Geography, San Francisco-Oakland-Fremont Metro Area

eas, while the numbers of white and Asian families remained constant.

The disparities in neighborhood opportunity are paralleled by racial gaps in income and wealth. African American and Latino households in the East Bay have median incomes that are about half and two-thirds, respectively, of white households' median income (FIGURE 1). This gap has widened since 2000. Nationally, the 2010 median household net worth of white families was \$110,729, while the net worth of Latino and African American households was

\$7,424 and \$4,995, respectively.7

The income and wealth gaps are not only economic issues, they are also closely tied to the stability and cohesion of communities and the persistent trend of displacement in low-income communities of color in the Bay Area. African American and Latino populations have decreased in San Francisco, Marin, and San Mateo counties, while simultaneously increasing profoundly in Eastern Contra Costa, Stanislaus, San Joaquin, and Solano counties. In 1970 nearly 100,000 African Ameri-

cans lived in San Francisco and less than 20,000 lived in San Joaquin County, but by 2010 the San Joaquin numbers had passed those of San Francisco (FIGURE 2).

The trend of low-income communities and communities of color growing on the margins of the region, while shrinking in the core urban areas, has been called by the Federal Reserve Bank of San Francisco and others, the "suburbanization of poverty." A Federal Reserve study of the region found that between 2000 and 2009, "The number of people living in pov-

erty rose 16 percent in the suburbs, compared to 7 percent in urban areas. Blacks and Hispanics saw the greatest percentage growth in suburban poverty, as did the native-born population." The departure of long-time residents from communities of color points to a larger problem of gentrification within the Bay Area, a problem that has been aggravated by the ongoing foreclosure crisis.

Richmond has been an inner-ring suburb of the Bay Area, and like other inner-ring suburbs, it did not experience the elevated growth of the suburbs during the 1980s and 1990s. Likewise, it is not experiencing the elevated growth of inner city areas happening today.

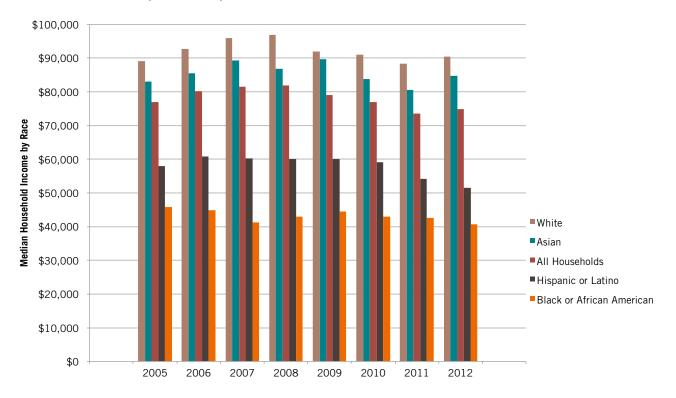
Richmond faces many of the same challenges of cities across the country: a concentration of low-wage jobs, an education system unable to prepare many students to access opportunity, a heavy environmental health burden, and housing costs that outpace income. Income inequality in Contra Costa County is as high as in the United States overall: the top five percent receive more than half of the

total income. 10,11 Richmond is home to many of the families at the bottom of this pyramid; the percentage of families in poverty in the city is three times the rate of poverty in Contra Costa County overall (FIGURE 3). This has a heavy burden on children and youth, 28 percent of whom live in households in poverty in Richmond.

Richmond also has a cumulative pollution burden estimated to be worse than 85 percent of California and is home to the state's leading emitter of greenhouse gases, the Richmond Chevron Refinery.<sup>12</sup> The legacy of

FIGURE 2

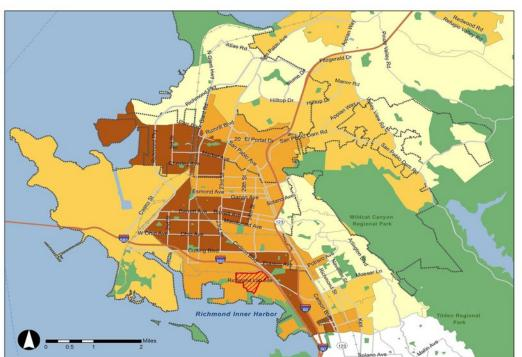
The income gap between white and Asian, Latino, and African American households in the Bay Area has persisted and worsened since 2005



Source: American Community Survey (2005 through 2012) Household Income by Race And Hispanic or Latino Origin of Householder, San Francisco-Oakland-Fremont, CA Metro Area

FIGURE 3

## Percentage of households earning less than 150 percent of the federal poverty rate



Richmond City
Field Station Site

Census tracts

Poverty Rates

5% or less

5% - 10%

10% - 20%

20% - 40% (High)

Above 40% (Concentrated)

Kirwan Institute for the Study of Race and Ethnicity, The Ohio State University; American Community Survey; ESRI Business Analyst 2010

heavy industry still hampers development; there are 90 properties in the city with some kind of cleanup required by the Environmental Protection Agency.<sup>13</sup>

Health conditions in Richmond mirror the socioeconomic and environmental challenges within its communities. Childhood asthma hospitalization rates in Richmond neighborhoods are more than twice the state rate. More than one out of three fifth graders in the local school district are overweight or obese. 14 The causes of these health challenges are related to multiple factors, but it is well understood now that they can be significantly impacted by social and economic conditions. In addition,

health challenges cannot be attributed to access to medical services alone. 15

Scientists now understand the cumulative health effect of living in an unhealthy and inequitable environment by measuring the body's reaction to acute and chronic stress, or allostatic load. Allostatic load is the "cumulative biological burden exacted on the body through daily adaptation to physical and emotional stress. It is considered to be a risk factor for several diseases - coronary vascular disease, obesity, diabetes, depression, cognitive impairment, and both inflammatory and autoimmune disorders."16 The American Psychological Association defines stress and the stressors related to health disparities as the following:

Acute stress, the most common form of stress, is short-term and stems from the demands and pressures of the recent past and anticipated demands and pressures of the near future. Chronic stress, a long term form of stress, derives from unending feelings of despair/hopelessness, as a result of factors such as poverty, family dysfunction, feelings of helplessness, and/or traumatic early childhood experience. Chronic stressors associated with health disparities include perceived discrimination, neighborhood stress, daily stress, family stress, acculturative stress, environmental stress, and maternal stress.<sup>17</sup>

## TABLE 1

## Indicators Used In Opportunity Mapping

#### **EDUCATION**

School Reading Proficiency School Math Proficiency Student / Teacher Ratio Free & Reduced Lunch Rate

Adult Educational Attainment

#### **ECONOMICS AND MOBILITY**

Proximity to Jobs within five miles Public Assistance Rate Unemployment Rate Mean Commute Time Transit Access Crime Risk Index

### NEIGHBORHOOD AND HOUSING QUALITY

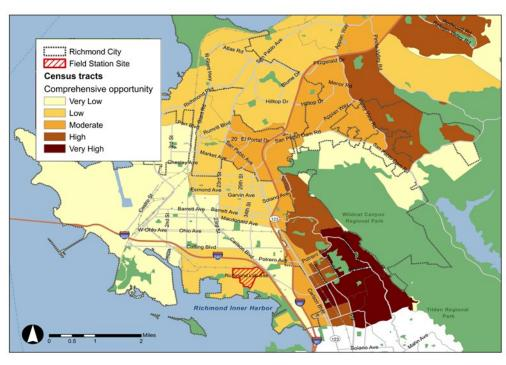
Median Home Value
Residential Vacancy Rate
Neighborhood Poverty Rate
Median Gross Rent
Crime Risk Index
Proximity to Toxic Waste
Sites
Proximity to Toxic Waste
Releases

Proximity to Parks and Open Spaces

Authors' analysis of data from Kirwan Institute (2012) Building Communities of Opportunity in the Bay Area.

#### FIGURE 4

## A study found 89 percent of the census tracts in Richmond were low or very low opportunity



Kirwan Institute for the Study of Race and Ethnicity, The Ohio State University; American Community Survey; ESRI Business Analyst 2010

This helps explain how health disparities are related not only to lack of access to health-supporting conditions (education, employment, etc.), but to inequity itself.

The opportunity structures that support a healthy and thriving community can be measured and combined to look at the overall level of opportunity in a given community like Richmond. The Kirwan Institute mapped opportunity in the Bay Area using 18 indicators known to shape opportunity with respect to education, economics, transportation, and housing and neighborhood environment (TABLE 1). The study found that when all 18 indicators were combined

into a single index score for each census tract, 89 percent of the census tracts in Richmond were low or very low opportunity (FIGURE 4).

Despite these challenges, Richmond is increasingly recognized as a leader in public policy and community-based solutions. The city achieved a 45 percent reduction in homicides and a 44 percent reduction in firearm assaults over the last three years. Richmond has been recognized for installing more solar watts per capita than any other large city in California. The city has a municipal bond rating of "AA-" after having faced bankruptcy just 10 years prior.

#### **CASE STUDY**

#### UNIVERSITY OF PENNSYLVANIA LOCAL ECONOMIC INCLUSION

**THE UNIVERSITY OF PENNSYLVANIA** is a private Ivy League University with about 20,000 students in West Philadelphia that established one of the earliest initiatives to support local economic inclusion. Although Penn abides by federal contracting guidelines and does not pay a premium for local purchasing, its accomplishments have made it a leader in the field of university anchor strategies for local purchasing. Penn initially adopted a local purchasing program in 1986, and the program was expanded in 2004 to a university-wide economic inclusion initiative covering construction, hiring, and purchasing.

Penn's initiative has set increasingly ambitious goals, has been able to measure its progress, and has achieved impressive results. In the first five years following the program launch in 1986, purchasing dollars toward locally-owned businesses averaged \$3.4 million annually, and in the most recent period, FY 2008-2012, this spending averaged over \$96 million annually. Purchasing from minority, women, and disabled veteran-owned businesses followed almost the exact same trend. Purchasing from African American-owned businesses averaged less than half a million dollars in the first five years, and in the last five years has averaged \$18.7 million annually.

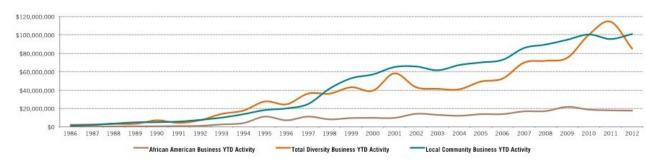
Penn has achieved this impact through a set of interrelated strategies, including changes to job descriptions and evaluation metrics, business mentoring and capacity-building programs, and community engagement. Rather than assign a single person or program the responsibility of achieving the economic inclusion goals, the university revamped systems across the institution to make achieving the goals part of normal business. The job descriptions of key personnel were revised to include meeting local buying goals, and annual evaluations of staff like purchasing agents and the director of e-business include an assessment of how well these goals are met.

Penn does not break up contracts, which is an important strategy for increasing access, but it does create incentives for national chains to work with local, minority-owned businesses. When the national firm and the local firm partner to get a contract, the local business gains access to larger contracts and can build capacity to earn these contracts on its own in the long run. For example, Penn negotiated an agreement with Office Depot and a local firm that allowed the two firms to partner:

The University of Pennsylvania wanted to work with a local office supply store, Telrose, which did not have the capacity or pricing to handle the contract on its own. The university negotiated a three-way deal between Office Depot (a nationwide chain) and Telrose. In exchange for cost reductions, Penn offered an unusually long contract, benefiting both the local and national suppliers. At first, Telrose acted more or less like a subcontractor, handling primarily delivery and service. But over time the company moved up to the primary contractor position, handling ordering and billing, while Office Depot supplied materials only. The university ended up with a price-friendlier contract than it would have negotiated with the national supplier, a face-to-face relationship with a nearby vendor, and a \$5 million contract with a local minority-owned company. (Source: Policy Link (2012) Buy Newark, A Guide to Promote Economic Inclusion Through Local Purchasing. www.policylink.org/sites/default/files/buynewark.pdf)

When a business does not qualify to be a Penn vendor, it is referred to the Wharton School of Business Minority Business Enterprise Center where it can receive needed capacity building. Penn's Supplier Mentoring Program advises local businesses during the bidding process. Penn's Economic Inclusion taskforce, made up of two-thirds community members, helps the university connect with local vendors.

More information on these policies are online at www.purchasing.upenn.edu/supplierdiversity/.



Authors' analysis of data from Penn Purchasing Services (2014) Economic Inclusion Statistics by Fiscal Year. www.purchasing.upenn.edu/supply-chain/sup\_diversity.php



"The Berkeley Global Campus at Richmond Bay project is going to play a crucial role in the economic growth of Richmond. I'm excited to see our community fully benefit from this new development. I hope this project does not do more damage to our community than it does good."- EDITH PASTRANO

The progress in Richmond is closely tied to widespread community involvement and organizing with a commitment to visions that are bold and strategies that are homegrown and practical. The city became one of the first to join a Community Choice Aggregation energy provider, giving residents the choice of 50 percent or 100 percent renewable energy sources. Richmond has also passed ordinances addressing campaign finance, employment rights of people coming home

from incarceration, access to IDs for immigrant residents, and has negotiated an agreement with Chevron to settle its disputed utility tax payments, resulting in a payment of \$114 million in taxes over 15 years. Richmond's groundbreaking General Plan includes an element on Energy and Climate Change, as well as Health and Wellness. The city also put a measure to voters for an ordinance to tax high-sugar drinks and use the revenue for sports and healthy activity programs.

Community-based organizations and city officials are now developing a novel policy using eminent domain to reduce the principal on loans for homeowners at risk of foreclosure. This backdrop of challenges, innovation, and achievements in Richmond shows both the critical issues and the incredible resources upon which efforts to leverage the Berkeley Global Campus can build.

[III.]

# ANCHORS AND COMMUNITY OPPORTUNITY

#### **ANCHOR MISSION**

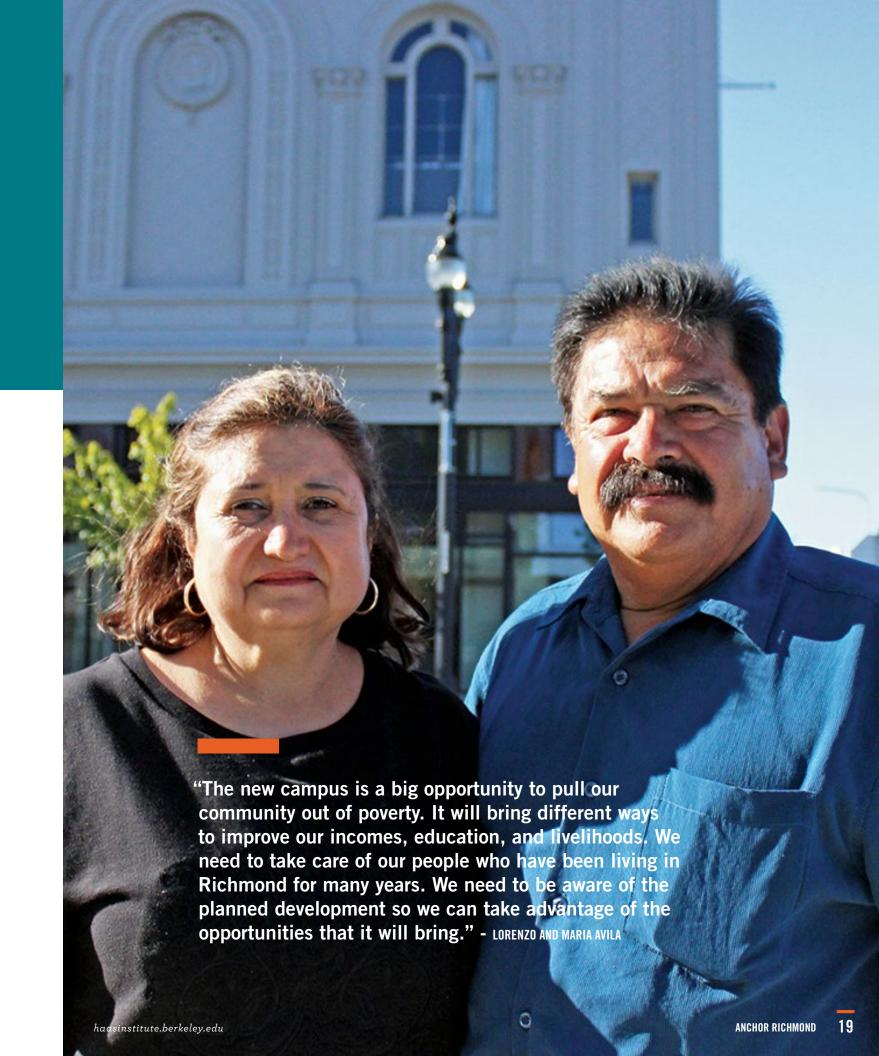
An initiative to consciousy and strategically apply the institution's long-term, place-based economic power, in combination with its human and intellectual resources, to better the welfare of the community in which it resides.

ajor development projects such as the construction of a new campus have had mixed results for marginalized communities. While the era of leveling communities for new freeways and taking homes for the development of sports stadiums is mostly history, modern day development projects often generate opportunities that bypass disadvantaged communities. This inevitably results in the displacement of local businesses and vulnerable residents. But increasingly, anchor institutions and communities are creating innovative policies and practices that have shown promising results in generating inclusive community economic development.

Anchor institutions are large nonprofit and public entities (hospitals, universities, etc.) that as community embedded and responsive institutions have multiple capacities that are critical to community economic development (FIGURE 5). Their promise can be realized by connecting the core mission of the institution to the aspirations of the community. Anchors are a primary conduit for capital moving through the community. The

size of anchor institution budgets and spending on procurement often comprise a substantial portion of capital moving through a region. For instance, UC Berkeley alone spent \$842 million on purchasing goods and services in 2012.20 Anchors are also major employers; six out of the top 10 employers in Richmond are public or nonprofit entities.

Anchors are less likely to move than private sector businesses. In the current economic and policy environment, local communities often compete intensely to attract and retain major private employers, although this tends to happen at the expense of wages and job quality, local tax revenue, and other important benefits. However, economic geographers and planners have found that universities, hospitals and other anchor institutions are uniquely "sticky" in that they are less likely to move because they rely to a greater degree on their location within a region and can have wide-reaching impact on the local and regional economy.<sup>21</sup> Recently, some policy groups have referred to the approach of leveraging anchor institutions for economic development as 'innovation districts.'



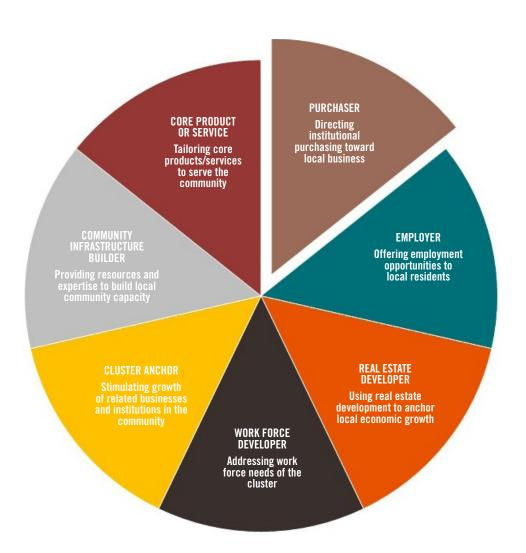


FIGURE 5

Anchor institutions have multiple capacities that are critical to community economic development

Dubb, Steve (3/21/14) Engaged Universities, Engaged Communities; Overview of Best Practices. Presentation at UC Berkelev.

Having public or nonprofit status implies that generating community benefits is part of the mission of anchor institutions. In order to be exempt from many taxes, hospitals, universities, and other anchors are required to have a mission that serves the public. For hospitals, this includes conducting a Community Health Needs Assessment, developing a Community Benefits Plan, and dedicating a percentage of their revenue toward community benefits.<sup>22</sup> The University of California was created as a public trust in the California constitution, giving it exceptional legal and political autonomy to accomplish its mission of public education.

Broadening the mission and practice

of anchor institutions to strategically increase community opportunity and inclusion is increasingly recognized as critical to achieving a fairer society.<sup>23</sup> For example, University of Pennsylvania changed its procurement policies and increased purchasing from African American-owned businesses from half a million dollars to more than \$18 million annually. University Hospitals partnered with local foundations to incubate and contract with worker-owned cooperatives that became self-sustaining businesses with more than 80 worker-owners. Both of these and other promising cases are described in greater detail in the **CASE STUDIES** in this report.

There is, in fact, a long history in the

United States and other countries of government procurement being leveraged to meet a social need. In 1938, U.S. legislation aiming to address barriers to employment faced by blind workers required that "all suitable commodities procured by or for any Federal department or agency shall be procured from such non-profit-making agencies for the blind." In 1971, this targeted procurement was extended to include 'other severely handicapped workers' and applied to services as well as commodities. By 1976, there were more than 3,000 shops and daily employment of disabled workers had increased to 155,000.25

More recently, the U.S. Department of Transportation agreed to the "U.S.

TABLE 2

## Examples of University Anchor Institution Activities

#### University of Pennsylvania

Coordinates academic, corporate, and human resources in a focused geographic area

#### **Syracuse University**

Fosters a coalition among business, city government, neighborhood, schools, and area nonprofits

### Indiana University-Purdue University Indianapolis

Directs academic resources to collectively identified areas of need

#### **Portland State University**

Collaborates with city on long-term real estate and economic development plans

#### **University of Cincinnati**

Employs endowment to achieve long-term financial and social return

#### Miami Dade College

Focus on local and minority hiring, including workforce training for lowincome residents

Dubb, Steve (3/21/14) Engaged Universities, Engaged Communities; Overview of Best Practices. Presentation at UC Berkeley. Employment Plan," a model procurement process that awards points in the bidding process to firms that hire disadvantaged workers. They define disadvantaged workers as those whose household income is less than 50 percent of the Area Median Income and face one or more barriers to employment, including: receiving public benefits due to poverty, disability, veteran status, and/or residing in an Area of Concentrated Poverty.<sup>26</sup>

Community leaders and policy makers have increasingly negotiated these innovative policies and practices directly with developers and ensured implementation by creating legally binding written agreements between developers and community leaders that ensure accountability and specific benefits. Sometimes called Community Benefits Agreements, Community Workforce Agreements, or by other names, major development projects are more and more governed by these agreements.<sup>27</sup>

As UC Berkeley and Lawrence

Berkeley National Lab plan for the development of the campus, they have a historic opportunity to develop an anchor mission that embodies their commitment to inclusion and diversity. It is rare that a new anchor institution like a university campus is established, and this offers a unique opportunity to incorporate an anchor mission into the initial planning and development. The campus will join several other anchor institutions in the Richmond area, such as:

- · City of Richmond
- · Contra Costa College
- · Contra Costa County
- · Doctors Hospital
- Kaiser Hospital
- · Social Security Administration
- U.S. Postal Service
- West Contra Costa Unified School District

The planned Berkeley Global Campus will cover 133 acres, which amounts to three-quarters the size of UC Berkeley's main campus. It is planned



20 ANCHOR RICHMOND haasinstitute.berkeley.edu haasinstitute.berkeley.edu 21



to eventually include 5.4 million square feet of building space that can host, on an average day, 10,000 staff, faculty, and visitors. The campus will house research labs, conference space, and other facilities.<sup>28</sup>

UC Berkeley is the lead agency in this project and is partnering with LBNL, and they both plan to move some of their research activities to the new site. Together, UC Berkeley and LBNL published a Long Range Development Plan (LRDP) to guide the development of the Berkeley Global Campus through the year 2050. The LRDP, along with a programmatic Environmental Impact Report, were both approved by the UC Regents.<sup>29</sup> As funding is secured, specific projects will be developed.

Potential funding sources include the US Department of Energy, the University of California, UC Berkeley, donors, and private investors. Construction was planned to start in late 2014 but will likely start later due to delayed funding. UC Berkeley Chancellor Nicholas Dirks established and is chairing the Berkeley Global Campus Executive Committee to oversee the planning of the campus.30 Research initiatives anticipated on the new campus include work on new manufacturing technology, biofuels, and other areas that are already changing the way work, business, and ecological systems are organized.

This report focuses on the campus' relationship to the surrounding communities and region, in addition

to best practices that the university can implement as an anchor institution. Part of going forward with this planning involves understanding other examples of anchors and community economic development that can inform initiatives at the Berkeley Global Campus. The following Evergreen Cooperatives CASE STUDY offers insight into one example of how UC Berkeley and LBNL could leverage their purchasing power to build wealth and economic opportunity within low-income neighborhoods.

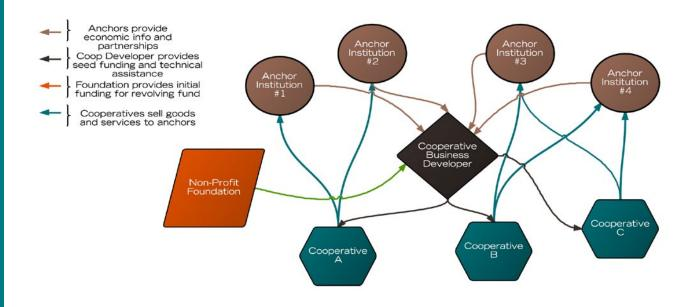
## UNIVERSITY HOSPITALS AND EVERGREEN COOPERATIVES

**UNIVERSITY HOSPITALS AND THE EVERGREEN COOPERATIVES** in in Cleveland, Ohio, have pioneered a promising strategy to build wealth in low-income communities. Through agreements between the developers, community, and unions, University Hospitals sought to create local living wage jobs and worker-owned cooperatives as a means to spur economic growth deeply embedded in the low-income communities surrounding their hospital. With similar demographics and challenges as Richmond, Cleveland serves as a strong case study for the future of the Berkeley Global Campus at Richmond Bay. Despite having a cluster of anchor institutions that together spent over \$3 billion annually, the surrounding neighborhoods in Cleveland had a median household income of \$18,500 and 25-30 percent of residents living in poverty. Evergreen Cooperatives was launched through a collaboration between the Cleveland Foundation, University Hospitals, and other anchors committed to developing institutional practices for building wealth in low-income communities.

Working with University Hospitals, Case Western Reserve University, and other anchor institutions, the Cleveland Foundation led the planning for establishing and incubating worker cooperatives that could build wealth in the community and provide needed goods and services to the anchors. Based on an analysis of anchors' purchasing and interests, three cooperatives were created to focus on solar energy production, fresh produce, and green laundry services. Each cooperative filled a niche that the anchors had a business interest in developing. To reduce their water costs and enhance their environmental impact, the hospital was interested in water and energy efficient laundry services, but the national chains with capacity to provide laundry services to the institution were not interested in 'greening' their operations. Similarly, a large health clinic was interested in solar energy production but as a non-profit entity could not obtain the cost savings from available tax credits. The interest in local produce reflected both an environmental commitment toward reducing the carbon footprint of food sources, and a goal of providing healthier seasonal fresh food. In all three cases, incubating a new business to provide the needed service made long-term business sense. This institutional business interest was translated into a business plan for incubating and bringing to scale new worker-owned cooperatives.

Currently, the three cooperatives have over 80 worker-owners and have had such success that the approach is being adapted and pursued by numerous other communities and anchor institutions. This approach is now often referred to as 'the Cleveland model.' The model involves anchor institutions partnering with community, foundation, and business groups to plan and incubate cooperatives that can sell goods and services needed by the anchors (see figure below).

For more information, see community-wealth.org/content/cleveland-model-how-evergreen-cooperatives-are-building-community-wealth.



[IV.]

# IMPACTS AND OPPORTUNITIES

he new campus' interdependency with Richmond and the region will shape communities and the campus in a multitude of ways. In this section we look at six of the key areas where this relationship will take place:

- Community Workforce and Employment Opportunities;
- · Business and Community Wealth;
- Housing;
- · Youth and Education;
- · Environmental Health;
- Community Investment and Other Benefits; and,
- Community Engagement and Planning.

These six areas reflect the priorities raised by residents, community-based organizations, the city of Richmond, and UC Berkeley and LBNL. We examine each area with an analysis of the existing conditions in the community, relevant activities and capacity at the new campus, and policy and program strategies based on best practices informed by research and community input. We have also developed a logic model for

each area that illustrates the relationship between the policy strategies and the desired outcomes over the short, medium, and long term.

## COMMUNITY WORKFORCE AND EMPLOYMENT OPPORTUNITIES

Employment in Richmond continues to be a critical challenge affecting the well-being of children, youth and adults, and neighborhood stability overall. Unemployment in the city is reported as 12 percent, which is equivalent to 6,400 adults without paid work. Lack of work is substantially higher among young adults, formerly incarcerated residents, immigrants, and others with additional barriers to employment. For example, 78 percent of formerly incarcerated Richmond residents are unemployed, according to a recent survey.31 While African Americans are 7.3 percent of the total workforce in the East Bay, they are 19.5 percent of the unemployed workers (FIGURE 6).

Many residents are employed but still earning too little to move out of poverty. The percentage of Richmond households living in poverty is three times the rate of Contra Costa County as a whole. One out of every four



workers in the county earns less than the Self-Sufficiency Standard, a measure of the minimum income required to cover an adult's basic expenses without assistance.<sup>32</sup> One out of three parents in the county do not earn this basic minimum income.

In the region, the job market is generating racialized outcomes where Latino and African American workers are underrepresented in the occupations with the highest median wages. Among the 15,000 workers in the East Bay who are Laborers and Helpers, the median wage is \$14 per hour, and more than 50 percent of workers are Latino, while Latinos are 20 percent of the total workforce.33 In the science, engineering, and computer occupations, the median wages range from \$37 to \$46 per hour. In these higher paying professions, the Latino and African American populations combined are less than 10 percent of the workers, even though they are 27 percent of the total workforce.

Looking at the occupations that will comprise many of the jobs at the Berkeley Global Campus, it is clear that campus employment is an important opportunity to create more equitable access to family-supporting professions. Employment opportunities at the Berkeley Global Campus will fall into four broad categories:

Construction. Building the campus infrastructure and buildings will occur in periodic phases over as many as 40 years, and will begin soon after its initial funding is secured. An early analysis of construction jobs estimated that Phase 1 (2014-2018) would generate 2,700 jobs.<sup>34</sup>

Permanent Academic Positions.
Professors and scientists will begin
carrying out research at the new campus after phase one of construction is



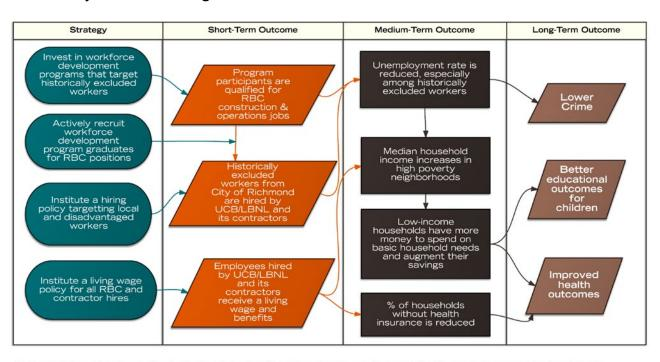
completed. New positions will depend largely on which research projects secure funding.

Permanent Non-Academic Positions. A broad range of technical, service, maintenance, and other workers will work on the campus. See Appendix 2 for a list of current occupations and

the number of employees and median wages at UC Berkeley. An early analysis estimated that after Phase 1 construction, some 800 staff of LBNL and more UC Berkeley staff would begin work at the campus. There is a wide range of wages and benefits for these jobs and some recent trends—such as changing career jobs to temporary

#### FIGURE 6

#### **Community Workforce Strategies and Outcomes**



Assumptions: Employer discrimination is a significant barrier to employment for formerly incarcerated residents; existing workforce development programs target historically excluded workers and prepare participants for the construction and operations jobs created by the Richmond Bay Campus; local hiring policies will apply to current Richmond residents.

jobs, increasing injury rates, and outsourcing to companies that pay poverty wages—highlight the need for policy change.<sup>36</sup>

Businesses Selling Goods and Services to the Campus. UC Berkeley and LBNL buy goods and services from external businesses ranging from manufactured goods like information technology or laboratory measuring equipment to services like healthcare and education and training. In recent years, annual spending on procurement was \$76 million by LBNL and \$842 million by UC Berkeley.<sup>37</sup> Employment with these businesses is an important piece of the potential

economic impact of the new campus.

To ensure inclusive opportunity in each of these four areas of employment, policy and practice must include targeted strategies for removing barriers to employment, designing pathways to employment and advancement, and improving job quality standards. This will make the difference in whether broader trends of inequitable economic opportunity are reflected within the Berkeley Global Campus sphere of influence.

Several strategies have been identified and prioritized by local community leaders that align with research on best practices (FIGURE 6).

Invest in workforce development programs that support historically excluded workers. Historically excluded workers include groups that face additional barriers to employment and thus require targeted training and support. These include but are not limited to people returning from incarceration, long-term unemployed, and people on public benefits. Targeted workforce development will: account for the strengths, assets, and challenges particular to the group, use appropriate social networks for outreach and referrals, and hire trainers with shared experience. Workforce development must also be designed

26 ANCHOR RICHMOND haasinstitute.berkeley.edu haasinstitute.berkeley.edu 2

#### CASE STUDY

#### UCSF MISSION BAY LOCAL HIRING AND COMMUNITY ENGAGEMENT

**THE UNIVERSITY OF CALIFORNIA, SAN FRANCISCO (UCSF)**, the University of California's only stand-alone graduate school dedicated to health and biomedical sciences, expanded its campus into the Mission Bay neighborhood in San Francisco to develop one of the world's largest biomedical projects. It adopted local hiring policies, developed job training programs, and created structures for meaningful ongoing community enjoyment.

The Mission Bay campus is home to five research buildings, a community center, housing, parking, and support facilities. The plans call for over 6,000 housing units, including affordable housing for UCSF students and employees. Additionally, the UCSF Medical Center at Mission Bay will include a \$1.5 billion hospital for children, women, and cancer patients.

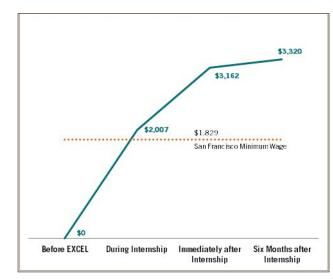
Cognizant of the impact that such a project would have on the surrounding communities, UCSF developed a robust process for involving and engaging the public. First, UCSF has a Community Advisory Group (CAG) comprised of representatives from neighborhood, civic, ethnic, labor, and business groups who give UCSF their views on development and other issues regarding potential community impact. UCSF partnered with its CAG to convene the UCSF Mission Bay Community Task Force (CTF) to examine the impact of UCSF's development on the communities surrounding the new campus. UCSF also hired a multidisciplinary firm that specializes in urban and community design, public outreach and facilitation, to act as a mediator throughout the process and facilitate meetings.

The 25-member CTF had eight meetings with UCSF staff between March 2007 and January 2008. These meetings, which were open to the public and were attended by UCSF and facilitated by a consultant, provided opportunities for dialogue about the Mission Bay campus development and its potential positive and negative impacts on surrounding San Francisco communities. The group created a set of community planning principles, which were included as an amendment to UCSF's Long Range Development Plan (LRDP). The Community Planning Principles report provided background information about the Mission Bay Campus project, detailed community concerns and laid a framework for ongoing community engagement around the following issues: amenities, services, and public safety; building design; commu-

nity; environmental planning and safety; housing; human resources and economic improvement; land use; and transportation.

As San Francisco's second-largest employer, and in an effort to maintain its commitment to building stronger communities, UCSF voluntarily committed in 2011 to local hiring goals of 20 percent for any construction projects, with a five percent increase each subsequent year. Another workforce development program that UCSF has is its EXCEL (Excellence Through Community Engagement and Learning) internship program, which was founded in 1998. This program, run in partnership with the City and County of San Francisco and Jewish Vocational Services, recruits individuals from underrepresented communities and provides clerical/administration training to prepare them for work in the health sector. A recent report found that approximately 80 percent of the 1,185 EXCEL graduates were employed within six months of completing the program, making it one of the most successful workforce development programs in San Francisco. Additionally, UCSF continues to offer a wide array of health and educational services to the community, including free dental clinics, experiential education programs targeting underrepresented communities in health and sciences, and free educational curricula, among many other opportunities around education.

## Monthly Earnings Before, During, and After the EXCEL program at UCSF



From Welfare to Work: EXCEL Program Becomes Model of Success. www.ucsf.edu/news/2013/11/110061/welfare-work-excel-program-becomes-model-success

based on labor market research and in partnership with unions and industry to ensure high placement and retention. If successful, these programs will graduate participants who are placed in positions at the Berkeley Global Campus in construction and ongoing operations.

Adopt a hiring policy targeting local and disadvantaged workers for Berkeley Global Campus positions. Hiring policies that set and reach goals for employing local and disadvantaged workers are becoming the norm in major development projects in the SF Bay Area and beyond.<sup>39</sup> The UCSF Mission Bay local hire policy is a precedent for the UC system. Other projects using federal funding have adopted hiring policies that target workers not based on geography but on socioeconomic status.40 This latter approach has the added benefits of not pitting one local community against another, and more specifically targeting individuals and neighborhoods that are highly impoverished and face added barriers. Without such policies, the jobs created by major development projects like this have historically amounted to only minimal opportunities for local or disadvantaged workers.41

Institute a living wage policy, and extend union bargaining agreements to the new campus. While unemployment conditions are dire, there may be an even greater number of employed workers with income and benefits that are insufficient to meet their basic needs. A living wage policy that uses the Self-Sufficiency Index could be applied to Berkeley Global Campus direct hiring, as well as hiring by contractors. This is a metric that uses local data on cost of living in each county to calculate the wage needed for self-sufficiency.42 In Contra Costa County, the wage

needed for a two-adult family with two young children to be self-sufficient is \$20.18, or \$28.67 for one adult with an infant child. Ensuring that the living wage level is sufficient for new parents ensures that a birth does not push families into poverty, and also addresses the exorbitant rate of childhood poverty – a major factor shaping later educational, employment, and health outcomes.

When put into practice, these policies promise to reduce disparities in unemployment and increase income in neighborhoods with higher concentrations of historically excluded workers. They will also increase median household income in high poverty neighborhoods and allow working households to meet additional needs, afford health insurance, and create savings. Ultimately, these strategies will improve educational outcomes for children and enhance community health and safety.

## BUSINESS AND COMMUNITY WEALTH

While employment income is a critical component of economic opportunity, wealth allows families and communities to weather periods of hardship and to pass economic opportunity to the next generation. Wealth can be understood simply as what you own minus what you owe. Wealth can be built over time through owning a business, a home, retirement accounts, investments, land, or other assets.

The wealth of a typical American household fell by one-third between 2005 and 2010. The loss hit African American families hardest, for whom wealth fell by 60 percent, while white families lost 25 percent of their wealth. The result is an even

wider racial wealth gap than before the recession. As mentioned previously, in 2010, the median household net worth of white families was \$110,729 while net worth of Latino and African American households was \$7,424 and \$4,995, respectively.<sup>43</sup>

The development of the Berkeley Global Campus offers a rare opportunity for wealth-building strategies that could have a long term impact on community economic development in Richmond and the East Bay. Increasingly, communities, universities and others are analyzing the role that anchor institutions like university campuses can play in advancing greater equity in wealth and more sustainable models for building community wealth.44 A key component of these strategies is the power of the institution to generate business opportunities through its purchasing of goods and services.

The LBNL divisions that initially planned to re-locate to the Berkeley Global Campus spend an estimated \$76 million annually on procurement.45 Of this amount, 26 percent went to small businesses and only 10 percent went to East Bay firms in 2010.46 The UC Berkeley Department of Engineering, a UC Berkeley division interested in developing facilities in Richmond, spent \$47 million in 2012. UC Berkeley as a whole spent \$842 million that year.<sup>47</sup> This spending could have a major impact on supporting new and existing local businesses and increasing employment and ownership opportunities in Richmond and disadvantaged communities in the region.

Universities, hospitals, and other institutions have found that cultivation of local businesses can offer multiple benefits to their institution as well as the surrounding communi-

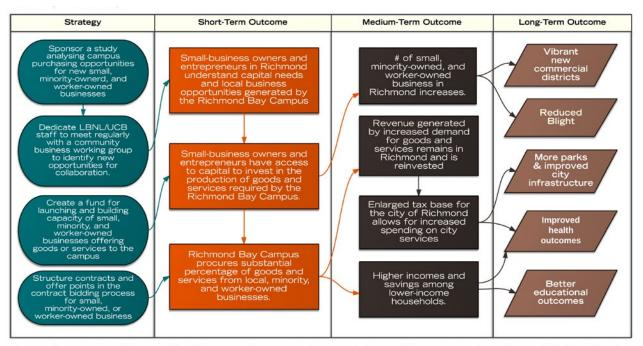
ANCHOR RICHMOND

haasinstitute.berkeley.edu

haasinstitute.berkeley.edu

#### FIGURE 7

#### **Business and Community Wealth Strategies and Outcomes**



Assumptions: The Richmond Bay Campus will generate increased demand for goods and services within the City of Richmond; many low-income residents in Richmond are entrepreneurial and could create a small business were it not for a lack of capital, training, and / or access to markets; owning or co-owning a business is a way for low-income residents to build wealth; living wage policies instituted by the Richmond Bay Campus will ensure that all contractors working the the campus will pay their employees a living wage.

ties. In Cleveland, a hospital's interest in energy and water efficient laundry services could not be met because existing providers were national chains unwilling to change their operations locally. The hospital partnered with a local foundation as part of a comprehensive wealth-building initiative that incubated a local green laundry worker cooperative that has become a self-sustaining business and provides services tailored to the hospital and other clients, as discussed in the CASE STUDY on University Hospitals and Evergreen Cooperatives.

The following strategies for enhancing community wealth reflect community visions and relevant research (FIGURE 7).

Sponsor an 'anchor opportunity study' analyzing campus purchasing opportunities for new small, minorityowned, and worker-owned businesses. For the university and community to leverage university purchasing to catalyze community economic development, an in-depth analysis of the purchasing needs and procedures will be needed. In the University Hospitals case study, this analysis identified areas where the anchor institution had a specific interest that became a competitive advantage for a new local enterprise. The anchor opportunity study must account for the assets and strengths in the community in order to develop strategies to build off existing capacity and remove barriers to participation.48

**Dedicate UC Berkeley and LBNL staff** to meet regularly with a community business working group to identify new opportunities for collaboration. Establishing a working group to develop and monitor strategies for community wealth-building can facilitate communication and planning across community, campus, and business. This would ensure that opportunities identified in the anchor opportunity study mentioned above are pursued by a group that can devise strategies that are community-oriented and based on sound economic analysis. Key capacities for partners in the working group are a community foundation, business incubation capacity, and cooperative development.

Create a fund for launching and building capacity of small, minority, and worker-owned businesses offering goods or services to the campus. Based on the opportunities identified in the anchor opportunity analysis and the strategies developed by the working group for building local enterprises, funding will be needed for establishing and/ or building the capacity of minority and worker-owned businesses. Such a fund can draw investment from other contributors, and typically only comprises a small portion of the financing needed because its loans are leveraged to secure private and public loans and grants.49

Structure contracts and the contract bidding process to encourage inclusion of small, minority-owned, and worker-owned business. Outreach, incubation, and financing may not result in sustainable community wealth if barriers in anchor purchasing practices still put small, minority or worker-owned firms at a disadvantage. Key practices for removing barriers include breaking up contracts into smaller contracts, assisting with bonding requirements, requiring that contractors mentor and sub-contract with small firms, and offering points for firms that are local, small, minority or worker-owned.

Combined, these strategies would transform opportunity and capacity among small, local, minority, and worker-owned businesses, allowing UC Berkeley and LBNL to significantly increase the amount of business it does with these firms and its impact on community economic development. This would result in progress toward reducing the racial wealth gap, strengthening commercial districts in Richmond, and increasing local tax revenue.

TABLE 3 Low-Income Renters in Richmond Bear a Greater **Burden of Housing Costs** Household Income # of Renters % of Renters Spending >30% Spending >30% on Housing on Housing Less than \$20,000 4,274 21% \$20,000 to \$34,999 3,059 15% 12% \$35,000 to \$49,999 2,484 Total earning less than \$50,000 9,817 48% American Community Survey 5 Year Estimates (2008-2012)

#### **HOUSING**

Major development projects like the Berkeley Global Campus cannot be separated from issues of housing affordability and inclusion. Although plans for the new campus do not include the construction of housing, the development is likely to have a major impact on housing values and costs in the area. The Berkeley Global Campus is already changing the way Richmond is perceived, and as a major employer, will host workers who want to live close to their workplace, both of which would increase the demand for and value of housing in the city. Increased property values will likely be welcomed by Richmond homeowners, but many Richmond residents are renters for whom increased housing demand may do more harm than good. The increased housing demand brought about by the new campus may contribute to increases in rent,

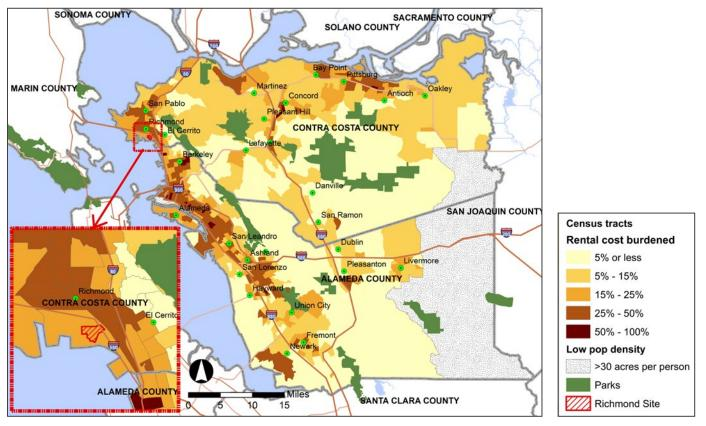
threatening to make housing less affordable for low-income residents.

Sub-prime mortgage lending in Richmond has been rampant and still more than 40 home foreclosures occur every month.50 More than half of Richmond's homeowners have "underwater" mortgages. Richmond homes are on average still worth less than half of what they were worth seven years ago.51 Despite a recovery in housing values in much of the SF Bay Area, Richmond has lagged, and home values still remain 60 percent lower than their pre-crash peak in 2006.52 The boost in housing demand related to the new campus may help with this recovery.

Many of the new homes purchased in the city have been bought by absentee owners investing in property, thereby increasing the percentage of residents who are renting. The percentage of

FIGURE 8

#### More than one in four residents are over burdened by housing costs in Richmond



Source: U.S.Census Bureau, American Commuity Survey five-yr estimates, ESRI Business Analyst 2010

homes bought by absentee owners was under 15 percent in 2006-07 and over 40 percent in 2011-12.<sup>53</sup>

Many households near the project site are low-income renters overburdened by housing costs, making them vulnerable to displacement if housing costs increase. More than 9,000 Richmond residents (48 percent of all renters) are low-income renters who are already overburdened by their housing costs, meaning that they pay more than 30 percent of their income toward housing (TABLE 3).54 One out of five Richmond renters is burdened and

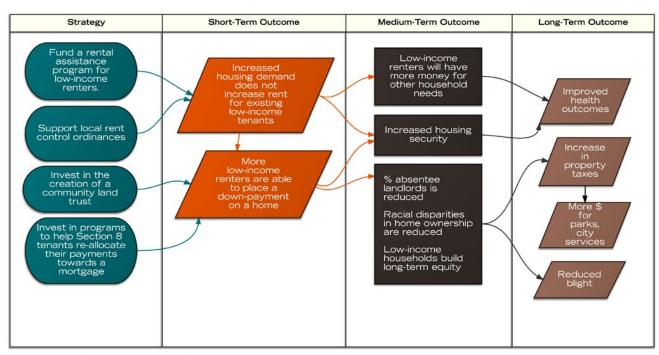
has an annual income under \$20,000. These residents have no disposable income and are vulnerable to displacement in the event that their housing costs increase at a greater rate than their income. While housing costs are relatively high across the region, Richmond stands out for the percentage of households that are low-income, renter-occupied, and housing cost-burdened. In the neighborhoods across Interstate 580 from the project site, 25 to 50 percent of all households are low-income, housing cost-burdened renters (FIGURE 8). Rents have also been rising as much as 12 percent in one year.55

The effects on housing affordability are likely to be racialized, as African Americans and immigrant communities were disproportionately targeted for sub-prime lending and have higher percentages of renter-occupied households. Despite their long-time presence in the city, in 2009 only one-third of African Americans in Richmond owned their homes, while 70 percent of white residents were owners.

The trend of low-income communities of color being displaced from their historic neighborhoods in the San Francisco Bay Area is well-documented. In an analysis of Oakland

#### FIGURE 9

#### **Housing Strategies and Outcomes**



Assumptions: Property values and rents will increase around the Richmond Bay Campus and in the City of Richmond as a whole; without rent control, low-income households will no longer be able to afford to stay in their homes and will be pushed out of Richmond; community Land Trusts are an effective strategy for building home ownership among low-income households and preserving long-term housing affordability; homeowners at risk of foreclosure will benefit from increasing property values and be less likely to face foreclosure.

and San Francisco by the Alameda County Department of Public Health and Causa Justa/Just Cause, the data showed that from 1990 to 2011, Oakland's African American population decreased from 43 to 26 percent of the population. During the same period, San Francisco's African American population decreased from 10 to five percent of the population.

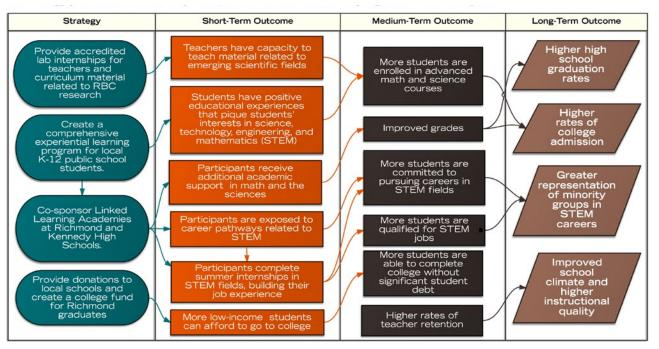
The City of Richmond is projected to need an additional 742 units of housing for low and very low-income residents over the next eight years, according to the Association of Bay Area Governments Regional Housing Needs Assessment.<sup>58</sup> Ensuring that the existing stock of housing is affordable to low-income workers is as critical as producing new af-

fordable housing. Richmond neighborhoods include some of the few remaining stocks of housing with relatively affordable rates for moderate and low-income residents. While the City of Richmond is developing new land use designations in the area around the planned campus through the South Shoreline Specific Plan, the housing in this project is unlikely to be sufficient to meet the demand for affordable housing. Moreover, this plan does not address the inevitable impact that the Berkeley Global Campus will have on increasing housing costs in the surrounding neighborhoods. Other anchor institutions have recognized the potential for displacement that their development will have and subsequently created policies to develop affordable housing along with their construction (see UCSF CASE STUDY).

Several measures have been proposed by community groups and reflect promising practices for policy to protect residents vulnerable to displacement. These recommendations focus on stabilizing rent and increasing ownership opportunities for low-income renters and stemming the tide of foreclosures and loss of home ownership so that current homeowners could benefit from the anticipated increase in home value. To be effective, each would necessitate a partnership of city government, community-based organizations, and UC Berkeley and LBNL.

#### FIGURE 10

#### **Education Strategies and Outcomes**



Assumptions: Experiential learning (in a lab or in the field) is an effective strategy for cultivating sustained interest in science, technology, engineering, and mathematics; Two significant factors contributing to low academic performance in Richmond schools are the lack of extracurricular academic support and the high rate of teacher turnover; low-income students, particularly students of color, have very little exposure to careers in the STEM field and are often steered away from advanced courses in mathematics and the sciences.

The following strategies for ensuring housing affordability and availability reflect community needs and complement UC Berkeley's anchor mission (FIGURE 9).

Fund a rental assistance program for low-income housing cost-burdened renters. Such a fund would be operated by an independent entity such as a community foundation and would have an application and selection criteria for assisting low-income renters whose rental rates have increased. 59

Support local rent control and renter protections. Rent control policy "protects tenants in privately owned residential properties from excessive rent

increases by mandating reasonable and gradual rent increases, while at the same time ensuring that landlords receive a fair return on their investment." The policies are in effect in a dozen cities in California and have proven to be instrumental for affordability during periods of increased development, such as what the Berkeley Global Campus will likely catalyze. Recently, 75 technology firms wrote in support of renter protections such as these.

Invest in the creation of a Community Land Trust, a strategy that can ensure a long-term stock of affordable housing. A Community Land Trust is a nonprofit-owned land owning and

planning institution that, because it owns the land, is able to ensure permanently affordable housing. A CLT has been explored and pursued in Richmond but has languished due to lack of financing. Major development projects like the Berkeley Global Campus can garner enough capital to launch a land trust.<sup>62</sup>

Expand participation in the Homeownership Voucher Program to facilitate Section 8 tenants re-allocating their payments toward homeownership. The Richmond Housing Authority and Contra Costa Housing Authority participate in a HUD program that allows residents with a TABLE 4

## Median Wage by Level of Formal Education in the U.S.

EDUCATIONAL Attainment	MEDIAN Wage
Less than high school	\$11.82
High school	\$15.89
Some college	\$17.57
College degree	\$27.99
Advanced degree	\$37.40

Economic Policy Institute (2012). State of Working America. http:// stateofworkingamerica.org/chart/swawages-figure-4n-college-wage-premium

Section 8 subsidized housing voucher to buy a home and use their voucher toward mortgage payments. Reports indicate that only a few residents have benefited from the program, despite the program's potential for allowing low-income residents to build equity and self-sufficiency.

Together, these strategies would ensure that new development and demand for housing in Richmond does not result in the displacement of the residents who need to benefit most from its impact. The stabilizing effect on low-income renters, and increased opportunities for ownership, would result in enhanced community cohesion and family stability.

#### YOUTH AND EDUCATION

Richmond's youth make up a rich local knowledge base and should be considered a major resource to the Berkeley Global Campus project; they are multilingual, highly diverse, and have grown up in a dynamic urban environment. With a youth population of more than 25 percent ("youth" includes anyone younger than 18 years old), the need for services and programs tailored to their future success is great. The majority of Richmond's youth have not been exposed to the outside world, and many young adults have rarely ventured beyond city borders. The Berkeley Global Campus has the potential to create educational and career pathways for Richmond's youth to broaden their future opportunities and benefit from their insight and experience.

An estimated 28 percent of youth in Richmond live in poverty.<sup>64</sup> According to the most recent data available, little more than half of the graduates of Richmond's three public high schools went on to further their education. On average, going to and finishing college increases a person's wages by more than 40 percent.65 **TABLE 4** further demonstrates the need for education to ensure economic success. However, the education system in Richmond is not fully cultivating its potential in lifting youth beyond the cycle of poverty that often persists in low-income neighborhoods and cities.

Educational attainment in key classes such as science, technology, engineering, and mathematics (STEM) and University of California/California State University requirements fall short of the pressing need for Richmond students. As stated in a letter from the Executive Office of the President, "High quality science, technology, engineering, and mathematics (STEM) education is critical for the prosperity and security of our Nation." Yet, Richmond schools leave much to be desired in STEM

education. Statistics from Richmond High School offer a glimpse into the state of education for youth in Richmond: in the 2013 Annual Yearly Progress report from the California Department of Education, 16. 1 percent of African American students and 28.6 percent of Latino students from Richmond High School met proficiency rates in math. While tests do not provide a full picture of aptitude, they do uncover broader systemic issues within Richmond's schools that cannot go ignored.

For students aiming to gain skills that will help them attain employment after high school, Richmond high schools have a small number of classes in Health Science and Medical Technology, Building Trades and Construction, and other professional fields. Yet these courses are underresourced: for instance. Kennedy High School students report that the school has no science lab equipment. Only the equivalent of two full-time teachers taught Health Science and Medical Technology in 2011-12 in the district, though there were more than 8.500 high school students in Richmond's high schools. Advanced Placement courses are also lacking. Only 11 courses were offered and had the capacity to enroll 190 students per class per year. This is enough for only 11 percent of the high school graduates to take an AP class.68

The immense wealth of resources at an institution like UC Berkeley, which is world-renowned in its science and engineering programs, would certainly enhance the opportunities for improving early education in STEM, experiential learning and internships, workforce development training, and certification in fields using emerging technology. UC Berkeley has a variety of educational programs that utilize the extensive scientific and academic

capacity to run programs in off-campus communities. These include the Lawrence Hall of Science, the Osher Lifelong Learning, Center for Cities and Schools, Cal Corps Public Service Center, and others. The numerous programs and technical expertise at the UC campus create the opportunity for enhancing the capacity of Richmond's schools and educational programs.

Specialized programs for youth, seniors, and job seekers, and districtwide enhancement of curriculum could result in "pipeline" or linked learning programs linked to technical professions, and could more broadly improve the quality of education for Richmond's residents. Moreover, UC Berkeley also stands to gain immensely from its investment in its neighboring communities. As shown in FIGURE 10, increased opportunities for students translate into increased opportunities for education and employment at UC Berkeley from communities that are largely underrepresented in STEM fields. Furthermore, such investments also create healthier neighborhoods overall, which is part and parcel to the goals stated in the Long Range Development Plan.

The following strategies for enhancing educational opportunities reflect community visions and related research.

## <u>Support Richmond teachers with training, curricula, and equipment.</u>

Build on existing programs that UC Berkeley and LBNL have supporting STEM education programs for K- 14 by providing training and curricula for teachers, lab kits and equipment, and integration of classroom teaching with experiential learning programs with the Berkeley Global Campus. This could be packaged as an accredited lab internship for teachers from Richmond schools to develop handson experience and strengthen their

curricula for the school year. These credits could result in a system that would increase their pay grade in the school district and/or give them priority in scheduling for their classes.

Provide internships and experiential learning opportunities for high school and community college students to help build career pathways in STEM fields. A paid internship program for youth and young adults at the Berkeley Global Campus could provide early workforce development, address race and gender disparities in science fields, and offer meaningful employment for low-income youth. The overarching goal of the program would be to help participants prepare for college and careers in math and science, thereby creating a "school to lab pipeline." This could be complemented by classroom-based partnerships where UC Berkeley and LBNL scientists volunteer in Richmond schools and co-teach to support achievement among students traditionally underrepresented in the sciences.

Create a process for coordination of UC programs with community input and transparency. For there to be community awareness of and engagement with the existing UC Berkeley programs in Richmond a process must be developed to offer a centralized method of communication and outreach to Richmond residents and school districts about programs and opportunities for education. This could be in the form of an education committee that includes students, parents, teachers, school district officials, and UC Berkeley and LBNL staff to communicate needs, priorities, and opportunities around education in Richmond. In addition, to communicate this work, there could be a website, a physical space with office hours, and a staff person who provides a single point of contact.

#### ENVIRONMENTAL HEALTH, COMMUNITY INVESTMENT AND OTHER BENEFITS

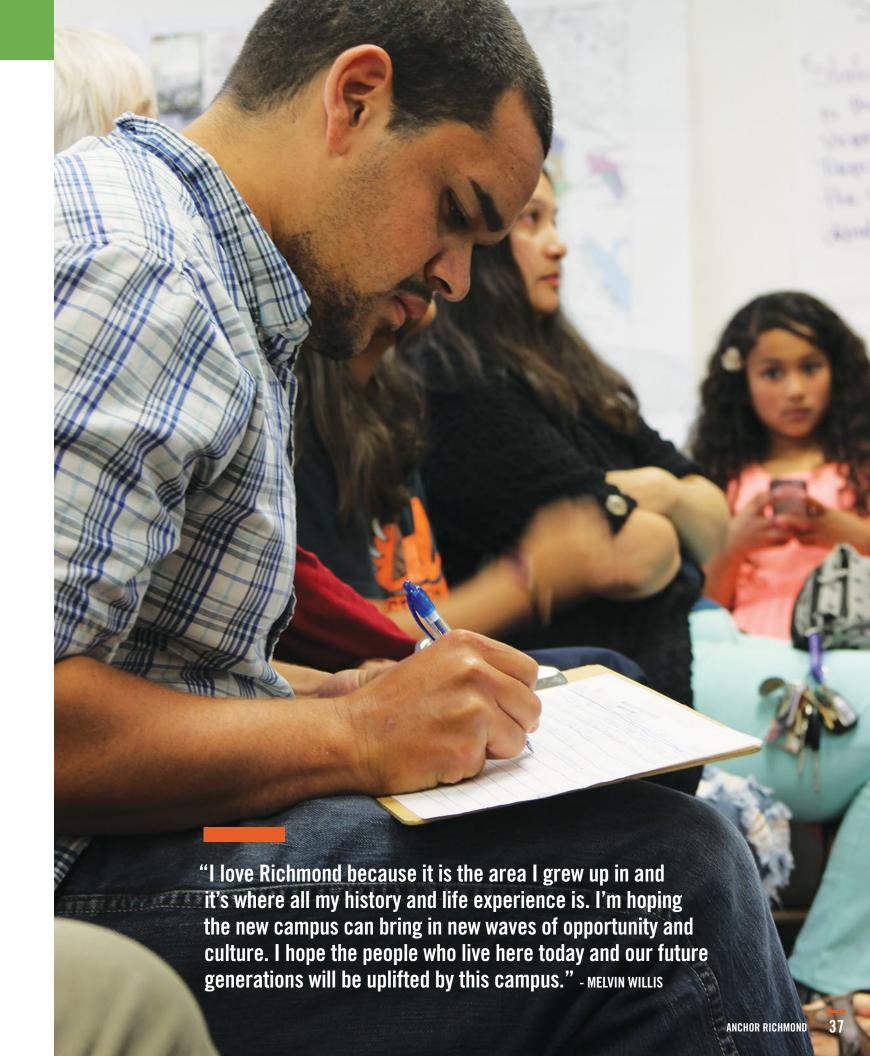
Other areas for looking at the impacts and opportunities brought about by projects like the Berkeley Global Campus are environmental health conditions, investment in public and community resources, transportation planning and access, and research and technology. While these areas have not been prioritized by Richmond leaders as issues of equity and inclusion to the degree that other issues have been explored in this report, there are still compelling reasons for giving them attention.

#### Environmental Health

The environmental backdrop for any new development in Richmond is the existing over-concentration of environmental health hazards. The neighborhoods around the campus location have higher pollution burdens and vulnerabilities than 85 percent of the state's communities. So Soot or particulate matter, heavy metals, and other contaminants are released by diesel traffic, the refinery, chemical plants, and other sources. There are 90 hazardous waste facilities and toxic cleanup sites in Richmond.

The health burden is wide-reaching, manifesting in high rates of asthma and heart disease, stunted economic development, and unsafe neighborhood conditions. Childhood asthma hospitalization rates in Richmond neighborhoods are more than twice the state rate. More than one out of three fifth graders in the local school district are overweight or obese, with higher rates among Latino and African American students. Similarly disproportionately high rates of diabetes and heart disease are also present.

However, the Richmond community



has also led environmental innovation that provides a foundation for healthy alternatives. The legacy and ongoing work of local environmental justice leaders has shaped thinking nationally on how to advance environmental health in low-income communities of color, the principles and strategies for climate justice, and frameworks for a just transition to a healthy and clean economy.<sup>72</sup> Current efforts establishing new communitybased systems for environmental health include community gardens aiming to produce five percent of Richmond's food locally, a solar energy cooperative, and the rethinking and renovation of community parks.

The Berkeley Global Campus is a historic opportunity for a major development project to reduce the cumulative environmental health burden. This means preventing emissions and hazards that would add to the burden, and supporting the growth of healthy environmental resources. The soil at the project site has a legacy of contamination that may still not be fully understood. It is also next to the site of contamination by the Zeneca corporation, which was recently found to include high levels of radioactive waste.73 The construction of the lab will involve the removal of contaminated soil, heavy diesel machinery, truck traffic, and other potential environmental hazards. The materials used in research activities are not known but could potentially pose an additional risk.

The potential displacement of low-income residents could also pose a significant environmental impact. As discussed in the Housing section, a rise in rental rates could force some residents to relocate. The areas in the region that offer more affordable housing where low-income residents are moving to are on the periphery of the Bay Area. These areas are substantially further from the urban core where the region's jobs are concentrated. Displaced residents working in the urban areas will have longer commutes and will be further from public transit. Increased driving will generate additional greenhouse gas emissions.74

#### Community Investment

Local public revenue and financial support for community-based programs is key to ensuring the infrastructure of services and resources necessary for community health and wellbeing. Fiscally, Richmond has come a long way since 2003 when it had a \$35 million deficit and considered bankruptcy, forcing the city to close libraries and community centers, and lay off 87 city workers. It now has achieved a high municipal bond rating of "AA-." A key component of this rebound was that the city negotiated a tax agreement with Chevron securing \$114 million over 15 years.<sup>75</sup> This stabilization has been challenged by the housing crisis: the drop of home values to their current level of 60 percent of their pre-crash value means less tax revenue for the city from property taxes. The city is currently facing a budget that requires cuts, keeping the city from being able to sufficiently fund needed services.

Because the Berkeley Global Campus is under the auspices of public entities, the campus will directly generate very little in local public revenue from taxes. Growth of locally-based businesses enhanced by the campus could generate some indirect public revenue. The campus will be drawing upon public infrastructure that requires expanded capacity, such as roads, sewer and waste, water, and utilities. Because the state has eliminated Redevelopment Agencies, local governments do not have their usual tool—tax increment financing—for financing such infrastructure.

Although UC Berkeley and LBNL have yet to secure financing for the new campus, in the long term the campus may even generate its own revenue. A recent article stated that the university is pursuing a strategy to use its real estate to generate revenue, and that it expects the Berkeley Global Campus to "create a significant revenue generator for the school."76 Financing of campus construction will require over \$1 billion, which will be pursued from private, state, and federal funding sources. The process of securing and processing this financing could involve institutions that the community or public has ownership of, thus allowing the profits generated to circle back to the community. One model for this is to use a non-profit development entity that fills the role of developer and is able to reinvest any profit from the development into the community.77 This could create a revenue stream for community-driven projects and capital that could be leveraged for low-interest loans or grants for community challenges such as home foreclosure or business incubation.

#### **Transportation**

Transportation planning by the Berkeley Global Campus offers a rare opportunity to increase local connectivity and enhance exposure to local businesses. Many residents from central Richmond and North Richmond have not been to the southern shoreline where the campus will be located, and transit does not connect the areas. A recent participatory youth research project involving Richmond high school students highlighted this as one of their top priorities for campus planning.

The design of the shuttle system for travel by staff, students, and faculty is

#### Research and Technology

The Richmond community has a rich history of using collaborative research to understand and address pressing community issues. The environmental health and justice issues in particular have required community groups and the city to develop highly technical skills to inform local policy.<sup>78</sup> Many UC Berkeley faculty have collaborated on participatory and communitybased research projects and planning efforts. The new campus offers an opportunity to enhance coordination and strategic collaboration in these partnerships. The Long Range Development Plan for the Berkeley Global Campus sets a goal for collaborative research with nonprofit organizations and industry.

The tremendous technical capacity

of the scientists at the campus could be harnessed to assist with addressing a range of challenges that face the Richmond community. Environmental justice and sustainability issues such as soil, air, and water contamination, could be the focus of technical assistance partnerships to create solutions with the community. A community-driven process for identifying research and technical assistance needs, and a structure and incentives for scientists working with the community could be developed, as well as a physical space to be shared by students, faculty and community groups. A promising model for this is the Detroit Center, created by the University of Michigan away from its campus in Ann Arbor. The center "helps facilitate a symbiotic relationship between the university and local

a key opportunity to ensure that the campus is not isolated from the broader community. A goal for the shuttle system should be to increase transportation access in the surrounding neighborhoods and further integrate the campus within the local community and improve public transportation more broadly. If shuttles were free and available to the public, they could significantly enhance transportation access in neighborhoods between the campus and the BART stations. If the shuttles provide transport to and from the Richmond BART station, they will increase exposure to local businesses along the MacDonald Avenue corridor, which is an area where concerted efforts are already underway to attract and retain local businesses.



ANCHOR RICHMOND ANCHOR RICHMOND haasinstitute.berkeley.edu haasinstitute.berkeley.edu

partners to carry out research and community services." It offers office space and conference rooms to campus and community members."

This preliminary list of potential impacts will expand as the community develops its vision and researches the effects of similar projects. Other possible benefits include: recreational access to shoreline open space, meeting space, and community access to ancillary services like grocery stores and other businesses.

The following policy strategies relate to the areas of Environmental Health, Community Investment, Transportation, and Research and Technology:

Use legal and financial resources to ensure the full cleanup of the **Zeneca site.** The development of the property next to the new campus is critical to harnessing the potential economic benefits of the campus, and creating enough housing to meet new demand. But extensive cleanup of soil and water contamination related to legacy pollution is needed to ensure safety of neighbors and any new occupants. The university can use its financial resources to assist and legal resources to encourage remediation of this property by the responsible parties.

Support community-based green businesses by partnering with them on-site and purchasing goods and services. Richmond is a hub for community-based efforts to incubate green businesses, and the purchasing power of the campus institutions and visitors can provide an economic engine for growing these businesses to scale. Examples of this include hosting a site for sales of local produce, and purchasing produce and green energy locally.

Contract with a non-profit development entity to be the developer of the Berkeley Global Campus. A non-profit development organization with local accountability and appropriate business capacity that has won the contract for developing the campus could create a sustainable structure for financing community benefits aligned with many of the recommendations in this report. Examples of this across the country are the subject of forthcoming research by the Haas Institute.

Launch a grants program for community investment in issue areas prioritized by a community advisory committee. UC Berkeley, as a lead agency, can establish a grants fund and encourage LBNL and other public and private tenants to contribute. An advisory committee made up of community leaders can provide a strategic plan for best directing resources to address community needs and build sustainable community capacity.

Design the campus transit system to expand local access and support local businesses. The shuttle system providing transit to campus users is a critical opportunity for connecting the campus with the community. If use of the shuttle is free to residents, the system could fill an important gap in transit access for youth and low-income adults without cars. If the shuttle were to provide transport to and from the Richmond BART station, it could significantly increase foot traffic and customer bases for businesses surrounding the station.


Launch a center for community-based research and technology. The center could be a connecting point between students and faculty and community groups seeking to collaborate. By offering a physical space and information about on-campus

projects, faculty and community interests, contact information, and tips for collaboration, the center could enhance collaboration, making research more relevant and impactful.

## COMMUNITY ENGAGEMENT AND PLANNING

The combination of the strong planning capacity of community groups and city staff and the exceptional technical expertise at the university create the opportunity for an exceptional community-engaged planning process for the Berkeley Global Campus. Several initiatives already exist in this space, including the "Y-PLAN" program that engages Richmond youth in planning initiatives, and the Richmond Health Equity Partnership,80 involving city staff, the school district, and UC Berkeley Professor Jason Corburn. Richmond community-based organizations have a rich history of engaging in policy and planning that has gained attention nationally for its innovation and impact.

The planning of the Berkeley Global Campus requires a robust and innovative process if it is to avoid pitfalls and make the most of potential opportunities. The vast, decentralized structure of university research poses a challenge for leveraging this capacity in a coordinated way. The governance structure of the UC system, with the new campus ultimately governed by the statewide body of the UC Regents creates a power imbalance with the affected local community. The legal autonomy that the UC system was granted in the California constitution poses a challenge for the city to govern the development project because the UC is exempt from most local policy and regulations. Because the campus is a public entity and does not generate the tax revenue that a private develop-



ment would, it is more difficult to use the project to generate public revenue for local services and infrastructure. Many of the jobs at the new campus will be in technical and specialized fields, requiring well-researched planning for workforce development and training for local workers to have access. These challenges can be overcome with a planning process that has the full commitment of the university, city, and community.

Community engagement in the planning of the Berkeley Global Campus has taken place through a series of meetings over the last two years. The process was launched publicly in September 2012 with a meeting in Richmond that was cohosted by UC Berkeley, LBNL, and the city, and was attended by several hundred people. Diverse concerns were raised by attendees, including local employment and job training opportunities, educational programs in the local schools, and community engagement. Three more community meetings were held by LBNL and UC Berkeley during the following year to present and gather input on components of the LRDP for the campus.

The planning process during this pe-

riod followed the conventional model for developing a LRDP, a requirement of the UC system for all new campuses. The LRDP focuses only on land use, building form, infrastructure, and the environmental impact review and approval process. Development of the LRDP excluded analyzing the socioeconomic impact of the project and planning for the educational, employment, purchasing, and community investment strategies - all issues raised by residents and stakeholders at community meetings. The lack of a planning process covering these issues generated community concerns that campus plans would fail to respond to

community needs and visions.

In late 2013, a series of meetings held by local community-based organizations ACCE, CCISCO, and the Safe Return Project with city staff, UC Berkeley, and LBNL led to the launch of a planning process to explore community benefits. UC Berkeley and LBNL held three meetings to gather input from residents and stakeholders.82 The three community groups had engaged hundreds of residents through workshops at faith-based institutions, door-to-door canvassing, and other outreach. They developed a shared set of proposals with several other community organizations and labor unions. They also partnered with the Haas Institute to secure technical and legal assistance. Attorneys for the groups analyzed the draft Environmental Impact Report and submitted comments, and the Haas Institute analyzed the risk of displacement of low-income residents.83

The outcome of the three meetings with UC Berkeley and LBNL focused on community benefits was a Joint Statement of Commitment that the UC Berkeley Chancellor and LBNL Director signed. 84 The Joint Statement formalized commitments in four areas:

## Educational Partnerships and Programs

- UC Berkeley will partner with educational institutions and community organizations to support Richmond's educational goals
- LBNL will continue to designate Richmond as a core community for its educational resources
- UC Berkeley and LBNL will help prepare Richmond youth and adults for college and careers by enhancing education and outreach programs

#### Employment and training

• UC Berkeley and LBNL will coop-

- erate and collaborate with existing workforce training organizations, community colleges, and the City of Richmond to support training Richmond residents
- Implement a local hiring program based on the UCSF program, applied to campus construction except for that funded by the Department of Energy<sup>85</sup>
- Require third-party developers to meet local hire goals and pay prevailing wages, except for construction of buildings funded by DOE or not "substantially occupied by UC Berkeley"
- Conduct outreach based on best practices and assist Richmond residents and businesses to effectively respond to employment and procurement opportunities
- Work with community organizations to develop strategies to assist women, minority, and veteranowned businesses to respond to contract opportunities

#### **Community Investment**

- UC Berkeley and LBNL will establish a grant-making program with an initial commitment of \$75,000 per year
- UC Berkeley will collaborate with the City of Richmond based on a separate Memorandum of Understanding (MOU) to help secure needed infrastructure and services

#### **Community Partnership Process**

- Establish a Richmond community partnership Working Group to develop recommendations and proposals for inclusion in a Richmond Partnership Commitment focused on education, local employment, procurement, and workforce training
- The Working Group will be cochaired and staffed by UC Berkeley and LBNL, and will "be representative of the Richmond community and organizations that are actively

- engaged" in the four focus areas
- The Working Group will "engage with the community immediately to develop recommendations and proposals for implementation plans with benchmarks, and when appropriate, recommendations for legally binding memoranda of understanding"

The actions committed to in the Joint Statement are a major step forward toward a formal engagement process and substantive commitments to community needs and opportunities. The shortened process of planning for community benefits in just three meetings hampered the development of more detailed, well-researched, and comprehensive plans. But the goals that the statement outlines are well-aligned with community input and with strategies recommended in this

While the Statement has been largely well-received by community leaders, some important concerns have been raised. One is that LBNL has not committed to targeted hiring. Because LBNL is federally funded, it is largely prohibited from using geographic considerations in hiring decisions. But it is not prevented from using socioeconomic attributes in hiring, such as targeted hiring of people who were receiving public benefits, long-term unemployed, or formerly incarcerated workers. Another concern raised is that the partnership working group is not co-chaired by a community member. A good practice for community partnerships is to partner in developing the agendas and facilitating meetings.86 A major gap in the scope of the statement is the absence of a goal and strategies to prevent displacement of low-income renters, a major concern repeatedly voiced by community members.

## **MEASURING IMPACT**

During implementation, institutional strategies inevitably need adjustment and refining as they produce unintended consequences or miss the mark of their goal. Monitoring impact by well-designed indicators is key to effective implementation. The following indicators are an initial list that wiill allow UC Berkeley and Lawrence Berkeley National Lab, the city of Richmond, and community stakeholders to measure the impact of the new campus as it relates to priority areas of community concern and opportunity.

#### **EDUCATION INDICATORS**

Math and reading proficiency in 3rd, 8th, and 12th grades, broken down by race

Percent of students advancing to college or apprenticeship programs, broken down by race

## BUSINESS AND WEALTH BUILDING INDICATORS

Jobs and businesses created and retained (1 year, 5 years)

Dollars directed toward seed funding for small, minority-owned, woman-owned, and worker-owned businesses

Percent of procurement dollars directed to local, minority-owned, woman-owned, and worker-owned businesses

#### **HOUSING INDICATORS**

Neighborhood stability indicators

Dollars invested in fund to ensure affordable housing

Number of Richmond renters benefiting from a program to ensure stable, affordable housing, broken down by race

Percent of households below 200 percent of the poverty line that spend more than 30 percent of income on housing, broken down by race

## EMPLOYMENT AND COMMUNITY WORKFORCE INDICATORS

Percent of local and disadvantaged hires in staff positions, broken down by race

Percent of local and disadvantaged hired by contractors, broken down by race

Percent employed at living wage or above, broken down by race

## COMMUNITY PARTNERSHIP INDICATORS

UC Berkeley/LBNL distribution of the annual community partnership report measuring progress on all indicators

An annual report by the Community Implementation Committee to the broader community and local organizations, presenting the data measuring progress on community benefits and the committee's activities and priorities

[V.]

# RECOMMENDATIONS

or the Berkeley Global Campus and other anchors to leverage their full potential for community inclusion, it will take an openness to refining institutional practices and policies across various spheres. The Berkeley Global Campus will likely drive growth in industries linked to research and innovation, and this growth can be structured in such a way that realizes widely held values of community inclusion and equitable opportunity. Other parts of the Bay Area have had similar developments. yet they have yielded mixed results in contributing to greater opportunities for marginalized communities.

The region needs a model for anchoring the innovation economy that does not perpetuate gaps in wealth, income, and education, and allow displacement of low-income communities of color. With its world-class research capacity and recent commitments to partner with Richmond communities, UC Berkeley and LBNL are well positioned to lead the region in visionary planning and policy. Likewise, Richmond is well suited to partner with UC Berkeley and LBNL given its track record of

community engagement, policy innovation, and inclusive development.

In each area of the new campus' potential impact that this report analyzed, there are examples and models from around the country that demonstrate practical strategies for achieving a more inclusive impact. These recommendations also reflect the input of hundreds of active community members who have been engaged through workshops, interviews, and meetings held by the report's authors. The campus development must include values-based criteria for choosing a developer, procurement and hiring policies, sustained investments, and a formalized process for involving community leaders in substantive decisions.

The recommendations will need an implementation plan that recognizes the institutional processes already in place and builds shared ownership among all of the relevant stakeholders. Through the process of developing shared ownership and a plan for implementation, the institutions and community can generate a level of trust and mutual benefit that could have a far-reaching, positive impact.

The following summary of recommended policies and practices was collaboratively developed by the Haas Institute, ACCE, CCISCO, and the Safe Return Project, through a process of broad community engagement and research.

## COMMUNITY WORKFORCE AND EMPLOYMENT OPPORTUNITIES

- Invest in workforce development programs that support historically excluded workers
- Adopt a hiring policy targeting local and disadvantaged workers for Berkeley Global Campus positions
- Institute a living wage policy and honor union bargaining agreements for all work performed for the Berkeley Global Campus

#### **BUSINESS AND COMMUNITY WEALTH**

- Sponsor an anchor opportunity study analyzing campus purchasing opportunities for new, small, minority-owned, and worker-owned businesses
- Dedicate UC Berkeley and LBNL staff to meet regularly with a community business working group to identify new opportunities for collaboration
- Create a fund for launching and building capacity of small, minority-owned, and worker-owned businesses offering goods or services to the campus
- Structure contracts and offer points in the contract bidding process for including small, minorityowned, and worker-owned business

#### HOUSING

- Fund a rental assistance program for low-income housing cost burdened renters
- Support local rent control and renter protections
- Invest in the creation of a Community Land Trust, a strategy that can ensure a long-term stock of affordable housing
- Expand participation in the Homeownership Voucher Program to facilitate Section 8 tenants reallocating their payments toward homeownership

#### YOUTH AND EDUCATION

- Support Richmond teachers with training, curricula, and equipment
- Provide internships and experiential learning opportunities for high school and community college students to help build career pathways in STEM fields
- Create a process for coordination of UC programs with community input and transparency

### ENVIRONMENTAL HEALTH, COMMUNITY INVESTMENT, AND OTHER BENEFITS

- Use legal and financial resources to ensure the full cleanup of the Zeneca site
- Support community-based green businesses by partnering with them on-site and purchasing goods and services
- Launch a grants program for community investment in issue areas prioritized by a community advisory committee
- Design the campus transit system to expand local access and support local businesses
- Launch a center for communitybased research and technology

## COMMUNITY ENGAGEMENT AND PLANNING

- A legally-binding community benefits agreement signed by community organizations and UC Berkeley and LBNL, covering the areas of community workforce and employment, business and community wealth, housing, youth and education, environmental health and community engagement
- The creation of a Community
   Working Group co-chaired by a
   community-based organization
   with the authority to request and
   receive information from and meetings with UC Berkeley and LBNL
   administrations
- An annual community partnership report and public forum measuring progress on all the indicators for "measuring impact" in the four areas of the agreement (Housing, Education, Jobs and Training, and Business and Community Investment)

## **ENDNOTES**

- 1. The top ten employers in Richmond have between 400 and 2,000 employees, according to the city's most recent Comprehensive Annual Financial Report (2013), page 220, online at www.ci.richmond.ca.us/DocumentCenter/ View/26907
- University of California at Berkeley (4/12/13) Richmond Bay Campus Long Range Development Plan. richmondbaycampus.Ibl. gov/environmental\_documents.html
- 3. Hodges, Rita Axelroth (2012) The Road Half Traveled: University Engagement at a Crossroads. Michigan State University Press.
- 4. Of the 50 largest cities in the U.S., San Francisco has the second most extreme income inequality. Brookings Institute (2014) All Cities are Not Created Equal. www.brookings.edu/research/papers/2014/02/cities-unequal-berube
- 5. Ostry, Jonathan D. and Andrew Berg, and Charalambos G. Tsangarides (2014) "Redistribution, Inequality, and Growth". Washington DC: International Monetary Fund. Accessed 4/10/14 from www.imf.org/external/pubs/ft/sdn/2014/sdn1402.
- Kirwan Institute (April 2012) Buiding Communities of Opportunity in the Bay Area. kirwaninstitute. osu.edu/my-product/ building-communities-ofopportunity-in-the-bayarea-assessing-the-stateof-opportunity-in-the-sanfrancisco-bay-area/
- 7. Insight Center for Community Economic Development (2012) Closing the Racial Wealth Gap for the Next Generation. Accessed

- online at www.insightcced. org/uploads/CRWG/
- Schafran, Alex and Jake Wegmann (2012) "Restructuring, Race, and Real Estate: Changing Home Values and the New California Metropolis, 1989–2010". Urban Geography. 33, 5, pp. 630–654.
- 9. Federal Reserve Bank of San Francisco (2012) Suburbanization of Poverty in the Bay Area. Accessed 1/16/14 from www.frbsf.org/community-development/publications/community-development-research-briefs/2012/january/suburbs-poverty-bay-area/
- San Francisco Department of Public Health (2011) analysis of data from American Community Survey 5 Year Sample (2006-2010). www.sustainablecommunitiesindex.org/city\_indicators/view/58
- 11. Congressional Budget Service (2012) The U.S. Income Distribution and Mobility: Trends and International Comparisons. www.fas.org/sgp/crs/misc/ R42400.pdf
- 12. California Office of Environmental Health Hazard Assessment (Sept 2013) California Communities Environmental Health Screening Tool. oehha.ca.gov/ej/ces11.html
- 13. Department of Toxic Substance Control (2013). Enviro Stor database. www. envirostor.dtsc.ca.gov/public/

14. Contra Costa Health Ser-

vices (2010) Community
Health Indicators for Contra
Costa County. cchealth.
org/health-data/hospitalcouncil/2010/pdf/2010\_
community\_health\_indicators\_report\_complete.pdf

- 15. For a review of health inequalities and their determinants, see for example the Center for Disease Control and Prevention (2013) CDC Health Disparities and Inequalities Report United States, 2013. Online at www.cdc.gov/mmwr/pdf/other/su6203.pdf
- 16. American Psychological Association (2014) Fact Sheet on Health Disparities and Stress. www.apa.org/ topics/health-disparities/ stress.pdf
- 17. American Psychological Association (2014) Fact Sheet on Health Disparities and Stress.
- 18. Office of Neighborhood Safety, City of Richmond (2013). Office of Neighborhood Safety 2012 Annual Report. www.ci.richmond. ca.us/DocumentCenter/ View/26434
- 19. See for instance, New York Times (1/11/14) "Eminent Domain: A Long Shot at Blight." www.nytimes. com/2014/01/12/business/in-richmond-california-a-long-shot-against-blight. html?\_r=0
- 20. Mao et al (2013) Strategic Business Plan and Marketing Strategy; Positioning Richmond for Success, online at www.ci.richmond. ca.us/DocumentCenter/ View/27690
- 21. Markusen, Ann (1996) Sticky Places in Slippery Space: A Typology of Industrial Districts. Economic Geography, Vol. 72, Issue 3.
- 22. In California, there is not a specific minimum level of community benefits. Other states require from 1 percent to 8 percent of patient revenue be allocated to community benefits.

- California hospitals must submit community benefits plan to the CA Office of Statewide Health Planning and Development.
- 23. U.S. Department of Housing and Urban Development, Office of University Partnerships (2013). Building Resiliency: The Role of Anchor Institutions in Sustaining Community Economic Development. www.huduser.org/portal/publications/oup/AnchorInstitutions.html
- 24. Hodges, Rita Axelroth (2012) The Road Half Traveled: University Engagement at a Crossroads. Michigan State University Press
- 25. McCrudden, Christopher (2007) Buying Social Justice; Equality, Government Procurement and Legal Change, pages 4, 61. Oxford University Press.
- 26. Los Angeles Alliance for a New Economy (2013) Model Best Value Request for Proposals. Online at www.laane.org/JMAinitialsite/wp-content/JMA%20 Policy%20Documents%20 -%20USEP%20Full%20 Version.pdf
- 27. For a partial list of existing Community Benefits
  Agreements, see www.
  forworkingfamilies.org/page/
  policy-tools-communitybenefits-agreements-andpolicies-effect
- 28. For more information on the planned campus, see the Draft Long Range Development Plan at richmondbaycampus.lbl.gov/environmental\_documents.html
- 29. The Long-Range Development Plan and related documents are online at richmondbaycampus.lbl. gov/environmental\_docu-

#### ments.html

- 30. UC Berkeley News Center (1/24/14) Richmond Bay Campus Executive Committee Announced. Online at newscenter.berkeley. edu/2014/01/24/richmond-bay-campus-executive-committee-announced/
- 31. Pacific Institute (2010)
  Speaking Truth on Coming
  Home; Research and Recommendations on Reentry
  in Richmond, CA. www.
  pacinst.org/wp-content/uploads/2013/02/reentry\_report3.pdf
- 32. Self-sufficiency wage for Contra Costa County in 2014 for a household with one adult and one infant is \$28.67. For two adults with one infant, self-sufficiency wage is \$15.75. For more information and analysis, see Appendix 1 of this report.
- 33. See Appendix 1 for more wage and worker demographic analysis.
- 34. Adler, Laura and Whitney Berry, Matt Chwierut, Jenny Gant, Michael Katz, Karla Kingsley, Noé Noyola, Ezra Pincus-Roth, Chris Schildt, Michelle Thong (2011). Leveraging LBNL's Second Campus for Regional Economic Development.
- 35. Because these estimates assumed that certain specific projects would be implemented, and funding for these projects has not been secured, an updated analysis will be needed when funding is lined up and projects are confirmed.
- 36. See AFSCME 3299 (2014) Runaway Inequality at the University of California. www.afscme3299.org/ media/runaway-inequalityat-uc/
- 37. Mao, Fanzi and Sophia Le, Jenna Goodward, Suguru Kitagaki, and Louis Caditz-Peck (2013) Strategic Business Plan and Marketing Strategy; Positioning Richmond for

- Success. www.ci.richmond.ca.us/DocumentCenter/ View/27690
- 38. For instance, the launch this year of a West County Reentry First Stop Center will be a key system for referrals. Recent interviews with local contractors have shown that the electrical, plumbing and mechanical trades have low numbers of professionals locally (Mao et al 2013).
- 39. See summaries and text from various policies at Partnership for Working Families Policy and Tools, www.forworkingfamilies.org/page/policy-tools-community-benefits-agreements-and-policies-effect

40. See for example, the policy

- being used in federally funded transit infrastructure procurement: Los Angeles Alliance for a New Economy (2013) Model Best Value Request for Proposals, online at www. laane.org/JMAinitialsite/wp-content/JMA%20 Policy%20Documents%20-%20USEP%20Full%20 Version.pdf
- 41. Partnership for Working Families (2013). Construction Careers Handbook.
- 42. See the methodology and data for each county in California, online here: www.insightcced.org/communities/besa/besa-ca/ca-sss.html
- 43. Insight Center for Community Economic Development (2012) Closing the Racial Wealth Gap for the Next Generation. Accessed online at www.insightcced.org/uploads/CRWG/CRWG%20 for%20the%20Next%20 Generation.pdf
- 44. Restoring and building wealth in communities like Richmond will require a range of strategies. This must include an effective response to the persistent foreclosure crisis, which continues at a rate of around 40 foreclosures

- per month in the City of Richmond alone.
- 45. For the most detailed analysis of procurement by UCB and LBNL entities anticipated at the Richmond Bay Campus, see Mao et al (2013) Strategic Business Plan and Marketing Strategy; Positioning Richmond for Success, online at www.ci.richmond.ca.us/DocumentCenter/View/27690
- 46. Adler et al (2011)
- 47. Mao et al (2013)
- 48. Promising models for this analysis include the Development Study for the Bronx Cooperative Development Initiative, web.mit. edu/colab/pdf/papers/MITCoLab\_BCDI\_Development\_Study.pdf.
- 49. For example, the Evergreen Cooperative Development Fund was established in 2007 and by 2013 had secured \$6 million from private and philanthropic sources and \$9 million from federal sources for its revolving loan fund. (Cleveland Foundation 2013, Cleveland's Greater University Circle Initiative: community-wealth.org/ sites/clone.communitywealth.org/files/downloads/ Cleveland%27s%20
- rere: Circle%20Anchor%20
  rg/coma-ca/ Initiative.%20Case%20
  Study.pdf)

  50. RealtyTrac (2013) Foreclosure Trends for Richmond
  cA www.realtytrac.com/
- sure Irends for Richmond
  clopment CA www.realtytrac.com/
  Racial statsandtrends/foreclosureNext trends/ca/contra-costaced oncced.org/
  WG%20 51. San Jose Mercury News
  - (4/25/13) www.mercurynews.com/business/ ci\_23107301/interactivemap-bay-area-housingrecovery

Greater%20University%20

52. San Jose Mercury News 4/25/13, www.mercurynews.com/business/ci\_23107301/interactivemap-bay-area-housing-recovery

53. Richmond Confidential (10/26/13) "Investors Pounce on Richmond Housing Market". richmondconfidential.org/2013/10/26/ investors-pounce-on-richmond-real-estate-market/

54. The U.S. Department

- of Housing and Urban Development and the LLS Census have adopted a definition for housing cost burden that states that "Families who pay more than 30 percent of their (gross) income for housing are considered cost burdened and may have difficulty affording necessities such as food, clothing, transportation and medical care." See U.S. Department of Housing and Urban Development (2014). Affordable Housing, Accessed 1/15/14 online at portal.hud.gov/hudportal/ HUD?src=/program\_offices/ comm planning/affordablehousing/
- 55. San Francisco Chronicle (1/2/13) Bay Area Rents, Home Prices Up Sharply. www.sfgate.com/realestate/article/Bay-Area-rents-home-prices-up-sharp-ly-4163037.php
- 56. powell, john and Christy Rogers (eds) (2013) Where Credit is Due; Bringing Equity to Credit and Housing After the Market Meltdown. University Press of America.
- 57. American Community Survey (2005-2009)
- 58. Association of Bay Area Governments (2013) Final Regional Housing Needs Allocation. www.abag.ca.gov/ planning/housingneeds/ pdfs/Final%20RHNA%20 (2014-2022).pdf
- 59. A relevant example of this model is the Core Community Benefits Agreement that is a component of the redevelopment of the Hunter's Point Naval Shipyard and Candlestick Point in San Francisco. It provides \$37.5 million for workforce development and affordable

- housing, with the San Francisco Foundation serving as fiscal agent and providing technical assistance to an Implementation Committee made up of community leaders. See www.scribd.com/doc/131264869/The-Community-Voice-District-10-Speaks-on-Opportunities-in-Housing-and-Employment
- 60. For a primer on rent control policy and resources for community leaders, see PolicyLink (2001) www. policylink.org/sites/default/files/rent-control.pdf
- 61. See letter, Support of Leno SB 1439 Ellis Act Reform, at: www.beyondchron.org/ news/news\_images/2014/ SF%20CITI%20CON-SOLIDATION%20LETTER%20LEN0%20SB%20 1439%20ELLIS%20 ACT%20REFORM.pdf
- 62. For more information on Community Land Trusts, see cltnetwork.org/topics/community-land-trusts/
- 63. See Homeownership
  Voucher Program information online at portal.hud.
  gov/hudportal/HUD?src=/
  program\_offices/public\_indian\_housing/programs/hcv/
  homeownership
- 64. USC Program for Regional and Environmental Equity (July 2013). Getting to Where You Want to Go: Demography, Economy, and the Region. dornsife.usc. edu/assets/sites/242/docs/BHC\_Richmond\_PERE\_July2013.pdf
- 65. Economic Policy Institute (2012). State of Working America. stateofworkingamerica.org/chart/swawages-figure-4n-collegewage-premium/
- 66. The Federal Science, Technology, Engineering and Math Portfolio (December 2011).
- 67. California Department of Education, Adequate Yearly Progress Report, 2013. ayp.cde.ca.gov/reports/ Acnt2013/2013APRSch

- AYPReport.aspx?allcds= 07617960735902&df=2
- 68. California Department of Education (2011-2012). Course Enrollment by District. dq.cde.ca.gov
- 69. California Office of Environmental Health Hazard Assessment (2013). California Communities Environmental Health Screening Tool. oehha.ca.gov/ej/ ces042313.html
- 70. Department of Toxic Substance Control (2013). Enviro Stor database. www. envirostor.dtsc.ca.gov/ public/
- 71. Contra Costa Health Services (2010) Community
  Health Indicators for Contra
  Costa County. cchealth.org/
  health-data/hospital-council/2010/pdf/2010\_community\_health\_indicators\_
  report complete.pdf
- 72. Groups include Asian Pacific Islander Environmental Network, Communities for a Better Environment, Urban Tilth, and West County Toxics Coalition. For a national review, see Robert Bullard, Glen Johnson and Angel Torres (2011) Environmental Health and Racial Equity in the United States. American Public Health Association.
- 73. Hume, Kevin and Brittany Johnson (11/15/13) "State officials confirm radioactive material present at Richmond southeast shore site". Richmond Confidential. Online at: richmondconfidential.org/2013/11/15/state-officials-confirm-radioactive-material-present-at-richmond-southeast-shore-site/
- 74. For a more detailed analysis of the environmental impact of residential displacement related to the Berkeley Global Campus project, see diversity. berkeley.edu/hifis-report-potential-impact-planned-richmond-bay-campus
- 75. Baker, David (2010) "Chevron, Richmond end

- dispute over taxes." San Francisco Chronicle. www. sfgate.com/business/article/ Chevron-Richmond-end-dispute-over-taxes-3188996. php
- 76. The Registry (5/2/14)
  "Berkeley Gets Serious
  About Real Estate." Online
  at news.theregistrysf.com/
  uc-berkeley-gets-seriousreal-estate/
- 77. For more information on public banking models, see the Public Banking Institute's Public Bank Research and Information at publicbankinginstitute.org/public-banking-research.
- 78. See for example, Karras, Greg (2010) "Combustion Emissions from Refining Lower Quality Oil: What Is the Global Warming Potential?" Environ. Sci. Technol., 2010, 44 (24), pp 9584–9589 pubs. acs.org/doi/full/10.1021/ es1019965
- 79. More information at detroitcenter.umich.edu/um-detroit
- 80. Information on the Richmond Health Equity Partnership in online at www. ci.richmond.ca.us/index. aspx?NID=2574
- 81. Video recordings and related documents from RBC community meetings are online at richmondbay-campus.lbl.gov/community\_meetings.html
- 82. Information from the three meetings in under "Recent Community Meetings: Richmond Bay Campus" online at chancellor.berkeley. edu/gcr/local-community/programs-initiatives
- 83. The analysis of potential residential displacement related to the Berkeley Global Campus project is online at diversity.berkeley. edu/hifis-report-potential-impact-planned-richmond-bay-campus
- 84. The Joint Statement of Commitment is online

- at richmondbaycampus. Ibl.gov/assets/docs2/raw/ Joint%20Statement%20 of%20Commitment. RBC.\_001.pdf
- 85. Almost all LBNL funding comes from the Department of Energy, so this clause amounts to LBNL not committing to a local hire program.
- 86. For principles and practices for community engagement see Rose, Kalima and Sarita Turner (2012)
  Meaningful Engagement with Traditionally Marginalized Communities. Online at sustainablecommunitiesleadershipacademy.org/resource\_files/documents/Rose-Meaningful-Engagement-Handout-PolicyLink.

## REFERENCES

Adler, Laura and Whitney Berry, Matt Chwierut, Jenny Gant, Michael Katz, Karla Kingsley, Noé Noyola, Ezra Pincus-Roth, Chris Schildt, Michelle Thong, Leveraging LBNL's Second Campus for Regional Economic Development (2011). http:// communityinnovation.berkeley.edu/reports/LBNL%20Second%20Campus%20 Report.pdf

AFSCME 3299, Runaway Inequality at the University of California (2014). http://www.afscme3299.org/media/runaway-inequality-at-uc/

American Community Survey, EEO 3r. EEO Occupational Groups by Sex, and Race/ Ethnicity for Residence Geography, Total Population (2010).

American Psychological Association, Fact Sheet on Health Disparities and Stress (2014). http://www.apa.org/topics/healthdisparities/stress.pdf

Association of Bay Area Governments, Final Regional Housing Needs Allocation (2013). http://www.abag.ca.gov/planning/ housingneeds/pdfs/Final%20RHNA%20 (2014-2022).pdf

Bay Area Council Economic Institute, Oakland Metropolitan Division Employment Statistics (2013). http://www. bayareaeconomy.org/wp-content/uploads/ Oakland\_MD.pdf

Baker, David, "Chevron, Richmond end dispute over taxes," San Francisco Chronicle, May 13, 2010. http://www.google.com/url?q=http%3A%2F%2Fwww.sfgate.com%2Fbusiness%2Farticle%2FChevron-Richmond-end-dispute-over-taxes-3188996.php&sa=D&sntz=1&usg=AFQjCNHOEjoF800UjKisBkV\_SYn9OBFMoQ

Boyer, Mark, "Investors Pounce on Richmond Housing Market," Richmond Confidential, October 16, 2013, http:// richmondconfidential.org/2013/10/26/ investors-pounce-on-richmond-realestate-market/ Brookings Institute, All Cities are Not Created Equal, (2014). http://www.brookings.edu/research/papers/2014/02/cities-unequal-berube

California Department of Education, Adequate Yearly Progress Report, (2013). http://ayp.cde.ca.gov/reports/ Acnt2013/2013APRSchAYPReport. aspx?allcds=07617960735902&df=2

California Department of Education, Course Enrollment by District, (2012). http://dq.cde.ca.gov

California Employment Development Department, Occupational Wages and Employees, Oakland-Fremont Statistical Area (2013). http://www.labormarketinfo. edd.ca.gov/

California Office of Environmental Health Hazard Assessment, California Communities Environmental Health Screening Tool (2013). http://oehha.ca.gov/ej/ces11.html

Department of Toxic Substance Control, Enviro Stor database (2013). http://www.envirostor.dtsc.ca.gov/public/

Contra Costa Health Services, Community Health Indicators for Contra Costa County (2010). http://cchealth.org/health-data/hospital-council/2010/pdf/2010\_community\_health\_indicators\_report\_complete.pdf

Conway, Ron, Support of Leno SB 1439 Ellis Act Reform, (2014). http://www.be-yondchron.org/news/news\_images/2014/sf%20citi%20consolidation%20letter%20 leno%20sb%201439%20ellis%20act%20 reform.pdf

Cleveland Foundation, Cleveland's Greater University Circle Initiative (2013). http://community-wealth.org/sites/clone. community-wealth.org/files/downloads/cleveland%27s%20greater%20university%20circle%20anchor%20initiative.%20 case%20study.pdf

The Community Voice: District 10 Speaks on Opportunities in Housing and Employment (2013). http://www.scribd.com/doc/131264869/The-Community-Voice-District-10-Speaks-on-Opportunities-in-Housing-and-Employment

Congressional Budget Service, The U.S. Income Distribution and Mobility: Trends and International Comparisons (2012). http://www.fas.org/sgp/crs/misc/R42400.pdf

East Bay Alliance for a Sustainable Economy, The State of Work in the East Bay and Oakland (2012). http://www.workingeastbay.org/sowebo

Economic Policy Institute, State of Working America, (2012). http://stateof-workingamerica.org/chart/swa-wages-figure-4n-college-wage-premium/

Federal Reserve Bank of San Francisco, Suburbanization of Poverty in the Bay Area (2012). http://www.frbsf.org/community-development/publications/communitydevelopment-research-briefs/2012/january/suburbs-poverty-bay-area/

The Finance Department, Comprehensive Annual Financial Report for the Fiscal Year Ended June 30, 2012, (2013). http:// www.ci.richmond.ca.us/DocumentCenter/ View/26907

"Foreclosure Trends for Richmond CA" last modified March 2014, http://www.realtytrac.com/statsandtrends/foreclosure-trends/ca/contra-costa-county/richmond

Hodges, Rita Axelroth, The Road Half Traveled: University Engagement at a Crossroads (Michigan State University Press, 2012).

Hume, Kevin and Brittany Johnson, "State officials confirm radioactive material present at Richmond southeast shore site," Richmond Confidential November 15, 2013

Insight Center for Community Economic Development, Closing the Racial Wealth Gap for the Next Generation (2012). http://www.insightcced.org/uploads/ CRWG/CRWG%20for%20the%20 Next%20Generation.pdf

Insight Center for Community Economic Development, Self-Sufficiency Standard for California Calculator, (2014). "The Indicators: Measuring Community Impact," http://community-wealth.org/indicators#measure

Initiative for a Competitive Inner City, Creating Shared Value: Anchors and the Inner City (2011). http://www.icic.org/ee\_uploads/images/Anchor\_Paper\_Web2.pdf

"Interactive Map: Bay Area Housing Recovery," San Jose Mercury News, April 25, 2013, http://www.mercurynews.com/business/ci\_23107301/interactive-map-bay-area-housing-recovery

Institute for Sustainable Communities (nd), The Cleveland Evergreen Cooperatives Building Community Wealth through Worker-Owned Businesses. http://community-wealth.org/content/cleveland-model-2

Kirwan Institute, Building Communities of Opportunity in the Bay Area (2012). http://kirwaninstitute.osu.edu/my-product/building-communities-of-opportunity-in-the-bay-area-assessing-the-state-of-opportunity-in-the-san-francisco-bay-area/

Los Angeles Alliance for a New Economy, Model Best Value Request for Proposals (2013). http://www.laane.org/JMAinitialsite/wp-content/JMA%20Policy%20 Documents%20-%20USEP%20Full%20 Version.pdf

Mao, Fanzi and Sophia Le, Jenna Goodward, Suguru Kitagaki, and Louis Caditz-Peck, Strategic Business Plan and Marketing Strategy; Positioning Richmond for Success (2013). http://www.ci.richmond.ca.us/DocumentCenter/View/27690

Markusen, Ann, "Sticky Places in Slippery Space: A Typology of Industrial Districts," Economic Geography, 72, 3 (1996). McCrudden, Christopher, Buying Social Justice; Equality, Government Procurement and Legal Change (Oxford University Press, 2007), 4, 61.

Ostry, Jonathan D. and Andrew Berg, and Charalambos G. Tsangarides, "Redistribution, Inequality, and Growth," Washington DC: International Monetary Fund (2014). http://www.imf.org/external/pubs/ft/sdn/2014/sdn1402.pdf

Pacific Institute, Speaking Truth on Coming Home; Research and Recommendations on Reentry in Richmond, CA (2010). http://www.pacinst.org/wp-content/up-loads/2013/02/reentry\_report3.pdf

Partnership for Working Families, Construction Careers Handbook (2013). http://www.forworkingfamilies.org/resources/publications/construction-careershandbook

"Policy and Tools: Community Benefits Agreements and Policies in Effect," http:// www.forworkingfamilies.org/page/policytools-community-benefits-agreementsand-policies-effect

PolicyLink, Rent Control (2001). http://www.policylink.org/sites/default/files/rent-control.pdf

Powell, john and Christy Rogers (eds), Where Credit is Due; Bringing Equity to Credit and Housing After the Market Meltdown (University Press of America, 2013).

Said, Carolyn, "Bay Area Rents, Home Prices Up Sharply," San Francisco Chronicle, January 2, 2013, http://www.sfgate.com/realestate/article/Bay-Area-rentshome-prices-up-sharply-4163037.php


Schafran, Alex and Jake Wegmann, "Restructuring, Race, and Real Estate: Changing Home Values and the New California Metropolis, 1989–2010." Urban Geography. 33, 5, (2012): 630–654.

Sustainable Communities Index, San Francisco, (2011). http://www.sustainable-communitiesindex.org/city\_indicators/view/58

University of California at Berkeley, Richmond Bay Campus Long Range Development Plan (2013). http://richmondbaycampus.lbl.gov/environmental\_documents.html

U.S. Department of Housing and Urban Development, Office of University Partnerships, Building Resiliency: The Role of Anchor Institutions in Sustaining Community Economic Development (2013). http://www.huduser.org/portal/publications/oup/AnchorInstitutions.html

USC Program for Regional and Environmental Equity, Getting to Where You Want to Go: Demography, Economy, and the Region (2013). http://dornsife.usc.edu/ assets/sites/242/docs/BHC\_Richmond\_ PERE\_July2013.pdf



50 ANCHOR RICHMOND haasinstitute.berkeley.edu





